


InfiniiMax III probing system

Data Sheet

World's highest speed and highest performing probe system

- Full 30 GHz bandwidth to the probe tip
- Industry's lowest probe and scope system noise
- Industry's highest fidelity and accuracy due to bandwidth and extremely low loading
- Probe amplifiers loaded with measured s-parameters for more accurate response correction
- · Bandwidth upgradable
- Variety of probe heads for different use models with maximum usability







Unmatched Performance

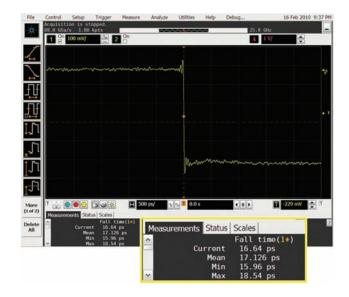
Industry leading probe bandwidth

The InfiniiMax III probing system offers you the highest performance available for measuring differential and single-ended signals, with flexible connectivity solutions for today's high-density ICs and circuit boards. Four different InfiniiMax III probe amplifiers ranging from 16 GHz to 30 GHz are available for matching your probing solution to your performance and budget requirements. A proprietary 200 GHz fT InP (indium phosphide) IC process with backside ground vias and novel thick film technology is utilized to accommodate your highest performance needs and is unmatched by any product in the market.



Highest fidelity and accuracy

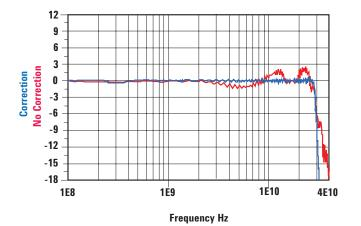
InfiniiMax III provides the highest bandwidth and incredibly low loading to allow for a new level of signal fidelity and accuracy. Continuing the probe head topology pioneered by Agilent in the InfiniiMax I and II probe systems, four new probe heads are provided to accommodate multiple use models: an 30 GHz browser that is extremely usable, an 25/28 GHz ZIF probe head with economical replaceable/removable ZIF tips, an 28 GHz 2.92 mm probe head which allows cabled measurements using 2.92 mm, 3.5 mm, or SMA coax cables, and an economical 16/26 GHz solder-in probe head for demanding measurements.



Uncompromised Usability

More accurate probe correction


Each individual InfiniiMax III probe amplifier contains its own frequency response data. The 90000-X/Q Series oscilloscopes download this data and automatically correct the response of the unique probe system. Traditionally, probe correction uses a nominal model based on a typical probe amplifier, not the specific amplifier being used. Generally, the biggest variation between probing systems is a result of the probe amplifier. The ability to correct a specific probe amplifier's response results in a more accurate probe correction, which yields a more accurate measurement.



Extensive line-up of probe heads and accessories

Agilent's InfiniiMax III probes support a wide variety of high-speed applications with an extensive line-up of probe heads and accessories.

N5445A browser head (30 GHz) is the best choice for general-purpose trouble shooting of differential signals with z-axis compliance and variable spacing from 20 mil – 125 mil (or 0.5 mm – 3.1 mm). The span between the signal tips is easily adjusted with a thumb wheel on the browser. Integrated LED lighting at the tip illuminates the probing area for better visibility. Order N5476A for replacement browser tips (set of 4).




 N5439A ZIF probe head provides 28 GHz bandwidth in an economical replaceable tip form factor. Because of their extremely low loading, the ZIF tips can be left on the DUT as the probe head is moved from one probing site to the next. Order N5440A (450 Ω ceramic), N5447A (200 Ω ceramic) or the new N2838A (450 Ω PC board) for a set of 5 ZIF tips with plastic sporks to aid in soldering the tips to your DUT. The N2838A PC board ZIF tip increased the robustness of the ZIF tip significantly while maintaining the bandwidth performance up to 25 GHz when used in conjunction with the N2803A and N5439A. Variable spacing from 5 mil - 80 mil (or 0.127 mm - 2 mm).

 N5444A 2.92 mm/3.5 mm/SMA probe head (28 GHz) allows you to connect two 2.92 mm, 3.5 mm or SMA cables to make a differential measurement on a single oscilloscope channel. Order N5448A 2.92 mm head flex cables (10" or 25 cm) to extend the cable length and add convenience.

The N5444A provides for a termination to a common DC voltage rather than to ground, which is required for many signal standards. It is implemented such that from DC to ~1kHz the termination is 55 Ω to the termination voltage, and above ~10 kHz the termination is 50 Ω to 0.9 times the termination voltage. The termination voltage range

is ±4 V with a minimum step of 5 mV and a maximum current of 80 mA. The termination voltage can be controlled internally by the oscilloscope or applied externally using the supplied DC jack.

 N5441A solder-in probe head is an economical, semipermanent connection that provides up to 16 GHz of bandwidth. Variable span of the leads ranges from 5 mil - 80 mil (or 0.127 mm - 2 mm).





- N2836A solder-in head provides up to 26 GHz bandwidth when used in conjunction with the N2803A probe amplifier.
- N5442A Precision BNC 50 Ω adapter allows you to use your existing InfiniiMax I (1130A-1134A), InfiniiMax II (1168A/69A), 1156A-58A active probes or a general purpose 50 Ω BNC cable with the Infiniium 90000-X Series oscilloscope.
- N5449A high impedance adapter allows the connection of probes that require a high impedance scope input such as a high impedance passive probe, 1147B current probe, or N2790A differential probe to the Infiniium 90000-X Series oscilloscopes. The N5449A provides switchable AC/DC coupling as well as 10:1 and 1:1 attenuation settings. The adapter comes with a N2873A 500 MHz 10:1 passive probe.
- N5477A sampling oscilloscope adapter makes the InfiniiMax III probing system fully compatible with the Infiniium 86100C DCA-J sampling oscilloscope.
 Previously the DCA-J was limited to 13 GHz of probing, but with the N5477A, the DCA-J now has 30 GHz of probing, increasing its performance and flexibility.
- N5443A performance verification and deskew fixture is required to calibrate and verify the performance of the InfiniiMax III probe. Agilent is currently the only oscilloscope vendor in the market that provides the hardware for the customer to validate their high performance probing system.

Bandwidth upgradeability

As frequencies have continued to increase, so have the cost of probes. The InfiniiMax III system offers the world's first fully upgradeable probe amplifier. Purchase a 16 GHz probe amplifier today, knowing that in the future, you can upgrade the amplifier to higher bandwidths (20/25/30 GHz) at a fraction of the cost of a new probe amplifier.



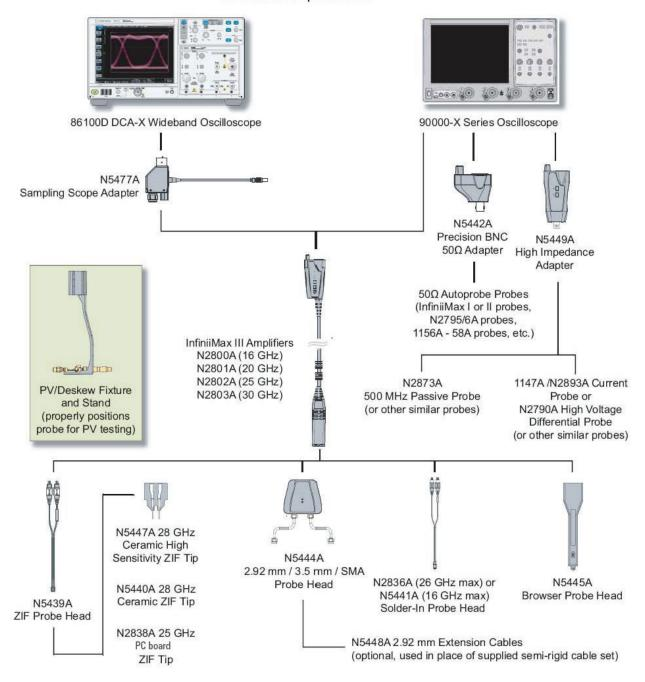






InfiniiMax III probing system family diagram

The following diagram is not drawn to scale. The N5449A inclides one N2873A probe. The adapter is specifically tuned for the N2873A probe. Similar probes (1 M Ω input) can be used. Other probes may not meet the bandwidth specification.



Performance characteristics (of N2803A, 30 GHz probe amplifer, with each probe head)

	N2803A with N5439A and N5447A (Ceramic ZIF 200Ω)	N2803A with N5439A and N5440A (Ceramic ZIF 450Ω) /N2838A (PCB ZIF 450 Ω)	N2803A with N5445A (browser)	N2803A with N5441A (16 GHz solder-in)/ N2836A (26 GHz solder-in)	N2803A with N5444A (SMA adapter)
Probe bandwidth (-3dB), probe only	28 GHz (typical)	28 GHz (typical), 26 GHz* (warranted) /25 GHz (typical)	30 GHz (typical), 28 GHz* (warranted)	17.2 GHz (typical)/ 27 GHz (typical)	28 GHz
Rise and fall time, probe only	20.9 psec (10-90%), 13.8 psec (20-80%)	20.9 psec (10-90%), 13.8 psec (20-80%)/ 23.1 psec (10-90%) 14.9 psec (20-80%)	16.2 psec (10-90%), 10.9 psec (20-80%)	34.8 psec (10-90%), 26.6 psec (20-80%)/ 21.1 psec (10-90%) 13.8 psec (20-80%)	18.8 psec (10-90%), 12.7 psec (20-80%)
System bandwidth (-3dB) with DSO/DSAX93204A	28 GHz	28 GHz/25 GHz	30 GHz	16 GHz /26 GHz	28 GHz
Rise and fall time with DSO/DSAX93204A	15.5 psec (10-90%) 11.0 psec (20-80%)	15.5 psec (10-90%) 11.0 psec (20-80%)/ 17.6 psec (10-90%) 12.5 psec (20-80%)	14.3 psec (10-90%) 10.2 psec (20-80%)	27.1 psec (10-90%) 19.2 psec (20-80%)/ 16.5 psec (10-90%) 11.7 psec (20-80%)	15.5 psec (10-90%) 11.0 psec (20-80%)
Input capacitance	Cdiff=32fF, Cse=44fF/	Cdiff=32fF,Cse=44fF/ Cdiff=95 fF, Cse=130 fF	Cdiff=35fF, Cse=50fF	Cdiff=77fF, Cse=105fF/ Cdiff=108 fF, Cse=140 fF	N/A
DC input resistance*	Rdiff=50 k Ω ±2%, Rse=25 k Ω ±2%	Rdiff=100 k Ω ±2%, Rse=50 k Ω ±2%		55 Ω to Vterm	
Input resistance >10 kHz	Rdiff=500 Ω, Rse=250 Ω	Rdiff=1 kΩ Rse=500 Ω		50 Ω to 0.909x Vterm	
Input voltage range (differential or single-ended)	0.8Vpp, ±0.4V (HD2&3 <-38db), 1.6Vpp, ±0.8V (HD2&3<-34db)**	1.6Vpp, ±0.8V (HD2&3 <-38db), 2.5Vpp, ±1.25V (HD2&3<-34db)**		2.5 Vrms	
Input common mode range	±6V DC to 250Hz ±1.25V > 250Hz	±12V DC to 250Hz ±2.5V > 250Hz		±12V DC to 250Hz ±2.5V > 250Hz (must not exceed max input voltage)	
DC attenuation ratio	3:1			6:1	
Offset range		a single (must r		±16V when probing a single-ended signal (must not exceed max input voltage)	
Noise referenced to input, probe only	2mVrms 4mVrms				
Maximum input voltage		18V pe	eak CAT I		Same as input voltage range

^{*} Denotes warranted characteristic. All others are typical.

^{**} Harmonic distortion < -38dB is standard; < -34dB wider input range with slightly increased distortion

Ordering Information

InfiniiMax III probe amplifier models

Model Number	Description	Recommended oscilloscope
N2803A	30 GHz InfiniiMax III probe amplifier	Infiniium 90000X/Q Series 28 GHz - 63 GHz models
N2802A	25 GHz InfiniiMax III probe amplifier	Infiniium 90000X/Q Series 25 GHz models
N2801A	20 GHz InfiniiMax III probe amplifier	Infiniium 90000X/Q Series 20 GHz models
N2800A	16 GHz InfiniiMax III probe amplifier	Infiniium 90000X Series 16 GHz models

Note: N2800A-N2803A InfiniiMax probe amps are not compatible with existing InfiniiMax I or II probe heads.

InfiniiMax III probe heads

Model Number	Description	Notes
N5445A	InfiniiMax III browser head	Order N5476A for replacement probe tips (set of 4)
N5439A	InfiniiMax III ZIF probe head	Order N2838A PC board ZIF (450 Ω), N5440A Ceramic ZIF
		(450 $\Omega)$ or N5447A Ceramic ZIF (200 $\Omega)$ for a set of 5 ZIF
		tips with plastic sporks.
N5444A	InfiniiMax III 2.92 mm/3.5 mm/SMA probe head	Order N5448A 2.92 mm head flex cables to extend the
		cable length.
N5441A	InfiniiMax III 16 GHz solder-in probe head	
N2836A	InfiniiMax III 26 GHz solder-in probe head	

Note: N54xxA InfiniiMax III probe heads are not compatible with InfiniiMax I or II probe amps.

InfiniiMax III probe adapters

Model Number	Description	Notes
N5442A	Precision BNC adapter (50 Ω)	For use with InfiniiMax I and II probes, N2750A-52A,
		1156A-58A etc.
N5449A	High impedance probe adapter	Includes one N2873A 500MHz 10:1 passive probe
N5477A	Sampling scope adapter	For use with Agilent 86100C DCA-J sampling scope
N5443A	Performance verification and deskew fixture	

Probe bandwidth upgrade options

Model Number	Description	Notes	
N5446A-001	16 GHz to 20 GHz bandwidth upgrade		
N5446A-002	20 GHz to 25 GHz bandwidth upgrade		
N5446A-003	25 GHz to 30 GHz bandwidth upgrade		
N5446A-004	16 GHz to 25 GHz bandwidth upgrade		
N5446A-005	16 GHz to 30 GHz bandwidth upgrade		
N5446A-006	20 GHz to 30 GHz bandwidth upgrade		

Note: Purchase two or more upgrade options to go from 16 to 25 or 30 GHz and 20 to 30 GHz. To upgrade the probe bandwidth, you simply need to send the probe to the Agilent service center.

Other recommended accessories for InfiniiMax III probing system

Model Number	Description	Notes
N2787A	3D probe positioner	For hands-free probing
N2812A	High performance input cable, 2.92 mm connectors, 1 m length	For use with Infiniium 90000-X/Q Series oscilloscope
MV-23	Carson Optical MagniVisor	www.carsonoptical.com/Magnifiers

Note: Purchase two or more upgrade options to go from 16 to 25 or 30 GHz and 20 to 30 GHz.



www.agilent.com/find/myagilent

A personalized view into the information most relevant to you.



www.axiestandard.org

AdvancedTCA® Extensions for Instrumentation and Test (AXIe) is an open standard that extends the AdvancedTCA for general purpose and semiconductor test. Agilent is a founding member of the AXIe consortium.



www.lxistandard.org

LAN eXtensions for Instruments puts the power of Ethernet and the Web inside your test systems. Agilent is a founding member of the LXI consortium.



Three-Year Warranty

www.agilent.com/find/ThreeYearWarranty

Agilent's combination of product reliability and three-year warranty coverage is another way we help you achieve your business goals: increased confidence in uptime, reduced cost of ownership and greater convenience.



Agilent Advantage Services

www.agilent.com/find/AdvantageServices Accurate measurements throughout the life of your instruments.



www.agilent.com/quality



www.agilent.com

www.agilent.com/find/infiniimax3

For more information on Agilent Technologies' products, applications or services, please contact your local Agilent office. The complete list is available at: www.agilent.com/find/contactus

Americas

Canada	(877) 894 4414
Brazil	(11) 4197 3600
Mexico	01800 5064 800
United States	(800) 829 4444

Asia Pacific

Australia	1 800 629 485
China	800 810 0189
Hong Kong	800 938 693
India	1 800 112 929
Japan	0120 (421) 345
Korea	080 769 0800
Malaysia	1 800 888 848
Singapore	1 800 375 8100
Taiwan	0800 047 866
Other AP Countries	(65) 375 8100

Europe & Middle East

Belgium	32 (0) 2 404 93 40
Denmark	45 45 80 12 15
Finland	358 (0) 10 855 2100
France	0825 010 700*
	*0.125 €/minute
Germany	49 (0) 7031 464 6333
Ireland	1890 924 204
Israel	972-3-9288-504/544
Italy	39 02 92 60 8484
Netherlands	31 (0) 20 547 2111
Spain	34 (91) 631 3300
Sweden	0200-88 22 55
United Kingdom	44 (0) 118 927 6201

For other unlisted countries: www.agilent.com/find/contactus (BP2-19-13)

Product specifications and descriptions in this document subject to change without notice.

© Agilent Technologies, Inc. 2012, 2013 Published in USA, April 1, 2013 5990-5653EN

