FIP-400B Fiber Inspection Scope Series

AUTOMATED WIFI & WIRED INSPECTION TOOL WITH EMBEDDED ANALYSIS





Fully automated fiber inspection solution delivering fast and consistent test results for single fiber connectors and also able to inspect multifiber connectors from a single tool. Simplifies the overall process providing accurate and consistent test results, and performing pass/fail assessments quickly and easily.

KEY FEATURES

100% automated for single fiber connectors, one step inspection process

Screenless operation enabled by pass/fail LED indicator

On-board connector endface analysis (IEC or custom standards)

Feature-rich ConnectorMax2 mobile application compatible with Android™ and iOS™ devices¹

Full reporting capabilities on mobile devices and EXFO test platforms

All-day battery life that will never let you down1

MF-ready scopes compatible with single-fiber and automated multi-fiber tips

Manufacturing automation using REST API available upon request

APPLICATIONS

Central offices, exchanges and headends

Data centers

Wireless (e.g., 5G, FTTA, DAA, small cells)

Fiber-to-the-home (FTTH)

SUPPORTED CONNECTORS

Single-fiber connectors such as SC, LC, FC, ST and others

MPO, MTP®2, Q-ODC-12®3, HMFOC®4, OptiTip®5 and MT connectors

Single and dual-row, multi-fiber connectors (12/24 or 16/32)

Notes

- ¹ Wireless models FIP-435B
- ² MTP is a registered trademark of US Conec Ltd.
- ³ Q-ODC is a registered trademark of HUBER+SUHNER
- ⁴ HMFOC is a registered trademark of CommScope Inc.
- ⁵ OptiTip is a registered trademark of Corning Cable Systems

RELATED PRODUCTS AND OPTIONS



Fiber inspection scope FIP-500



Stand-alone display kit TK-MAX-FIP



Cleaning kits



Adapter tips, bulkhead adapters



AUTOMATING THE COMPLETE INSPECTION PROCESS

Turning fiber inspection into a one-step process

Enabled by its unique automatic focus-adjustment system, the FIP-430B and FIP-435B automates each operation in the test sequence, transforming the critical inspection step into a quick and simple one-step process accessible to technicians of any skill level.



Automated focus adjustment

Ensures that each connector image is captured at maximum quality for enhanced identification of defects.

Focus protection

Prevents image capture in the event of improper focus adjustment. This ensures that no performance-affecting defects or residues are ignored in the analysis, thus preventing the reporting of false-positive results.




Figure 1. An out-of-focus image can hide critical defects capable of delivering a "pass" verdict.

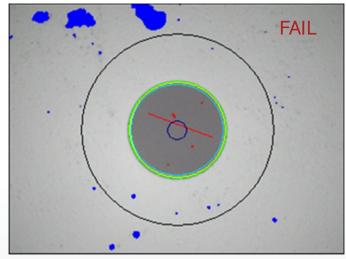


Figure 2. An optimized focus adjustment will ensure that all defects affecting performances are seen.

Operation modes

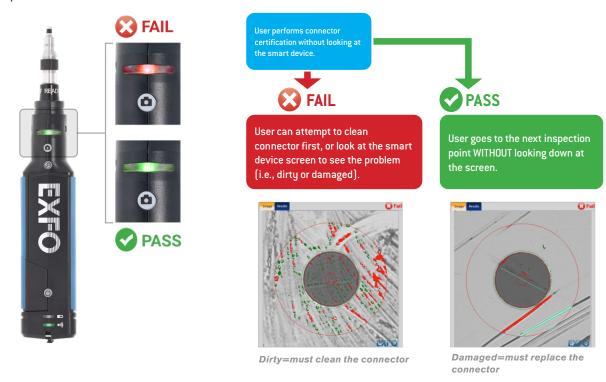
The FIP-435B scope is compatible with iOS and Android devices. Live video feed is streamed via WiFi without any wired connection required between the scope and the smart device. The wireless scope is also compatible with EXFO's FTB and MaxTester platforms (connected via USB cable or WiFi) as well as ConnectorMax2 software (on a Windows-based PC platform).

The FIP-430B scope is USB wired inspection scopes compatible with EXFO's FTB and MaxTester platforms as well as ConnectorMax2 software (on a Windows-based PC platform).



SCREENLESS OPERATION

Thanks to the pass/fail LED, users can perform connector certification without having to look back at the smartphone or MaxTester display screen to view the results. Users can simply focus on getting ready for their next inspection and being able to use both hands in the process.



FIP-400B UNIVERSAL COMPATIBILITY

Thanks to its USB port, the FIP-400B Series is compatible with the entire FTB ecosystem, the MaxTester 700B OTDR Series, MaxTester 940/945 OLTS, the MAX-FIP display, LTB platforms as well as PCs and laptops.





GET ACCURATE INSPECTION RESULTS

The autofocus feature in the FIP-430B and FIP-435B not only greatly facilitates inspection, but also enables optimized focus adjustment to ensure detection of all defects capable of affecting connector performances.

The system self-adjusts the image centering to ensure that all inspection zones are visible, and then automatically adjusts the focus to achieve the best optical resolution. Next, the IEC, or custom standard is applied to deliver accurate certification results in a snap. Fussing with image focusing, centering and inaccurate analysis results is now a thing from the past.

FIP-400B FIBER INSPECTION SCOPE SERIES

Interchangeable adapter tip (FIPT-400-XX)

2 Retaining nut

Activity and pass/fail status LED

Image capture control

Magnification control

6 Power button

7 Battery status LED

8 WiFi status LED

9 Focus adjustment wheel

10 Finger grip

Battery compartment

Wrist-strap eyelet

Micro-USB port (power/recharge)

USB interface

Wireless scope: FIP-435B





FAST-TRACKING CONNECTOR INSPECTION

When you outsource your fiber testing, you want to be certain that the technician will apply the best practices and properly certify every connector. Neglecting to do so, at this critical step, will lead to serious, time-consuming problems. The new FIP-400B Series is the result of years of fiber-inspection experience in the field.

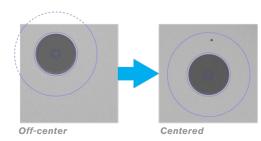
THE FIP-400B'S HASSLE-FREE, AUTOMATIC IMAGE-CENTERING FEATURE SAVES PRECIOUS TIME




- · Save over two hours on a typical FTTH cabinet inspection 432 fibers
- 14-second inspection time per port (down from 32 seconds)*
- \$25 000 in potential savings in one year (based on one cabinet inspection per day at a cost of \$50 per hour)
- * Data sourced from EXFO's case study, with calculation based on typical analysis time. Data based on time savings resulting exclusively from the automatic image centering function.

AUTOMATIC, FIBER IMAGE CENTERING


This function cuts inspection time in half, because it automatically detects the fiber endface and instantly centers the image. The user simply has to focus and capture. This is especially handy when inspecting patch panels and hard-to-reach connectors. It also ensures that users will not miss defects in the critical zones of the connectors.



Hit the bull's-eye, every time.







Medium magnification High ma

High magnification

TRIPLE MAGNIFICATION MODE

By optimizing the image size, users get a detailed view of all defects. This series features the only scopes in the industry offering three magnification levels.







FIBER INSPECTION SCOPES

FEATURES	USB WIRED	WIRELESS	AUTONOMOUS
	FIP-430B	FIP-435B	FIP-500
Image capture	√	√	√
Five-megapixel CMOS capturing device	√	✓	√
Automatic fiber image-centering function and focus adjustment	√	√	√
On-board pass/fail analysis	√	✓	√
Pass/fail LED indicator	√	✓	√
USB connectivity to an EXFO platform or PC	√	√	X
Wireless connectivity to an EXFO platform or PC	X	√	X
Wireless connectivity to a smartphone	X	√	√
Manual scanning for multifiber / MPO connectors	√	√	X
Semi-automated multifiber / MPO inspection	√	√	X
Fully automated multifiber / MPO inspection	X	X	√
On-board touch screen	X	X	√
SmarTips with automated thresholds	X	X	√
Quick-connect mechanism	X	X	√



SEMI-AUTOMATED MULTI-FIBER INSPECTION

Users can quickly and easily inspect all multiple- and single-row MPO connectors, without missing any fibers or dealing with the hassle of manipulating one or multiple scanning knobs, and while doing it right the first time. The FIPT-400-MF uses a trigger to scan all fibers in an efficient way.

These features make it possible to inspect densely populated panels without having to disturb adjacent fibers that may be carrying information. Users can easily operate this instrument with just one hand—it's automated and fumble-free fiber inspection.

COMPATIBLE WITH VARIOUS SINGLE-FIBER AND MULTI-FIBER CONNECTORS

EXFO offers multiple patchcord tips and bulkhead adapters for both single fiber and multifiber applications.

These tips and adapters are built to fit a wide range of fiber connector types and designs that may be encountered in the field including FC, SC, LC, ST for UPC and APC or FTTH/FTTA connectors. The MPO tip is compatible with single and dual-row multifiber connectors regardless of the connector type.

For further information, please refer to our tip adapter guide.



Thanks to its removable nozzle, the solution can easily and quickly be adapted to various multifiber connector models:

- · APC or UPC polishing type
- · 12-fiber-row ferrule type for 12-24 fiber connectors
- 16-fiber-row ferrule type for 16-32 fiber connectors

Applications also include Q-ODC-12®, OptiTip® and HMFOC® connectors.

Simply swap tips for an easy transition from single to multi-fiber using the same MF-ready inspection scope.





Watch it in action: MPOvideo



AUTOMATIC PASS/FAIL CONNECTOR CERTIFICATION

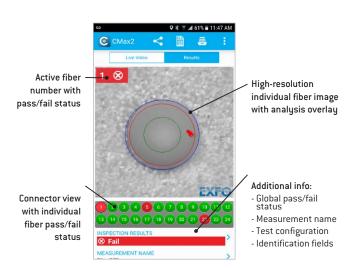
Thanks to its onboard advanced software algorithm, ConnectorMax2 performs automated pass/fail analysis within seconds and ensures that no fibers are skipped.

No need to follow fibers and count them manually: interface will number each fiber automatically and assess the pass/fail status of the entire
connector as well as each individual fiber.

EXFO's interface enables a quick assessment of the entire multifiber connector in a single view.

- Access single fiber as well as the entire connector pass/fail status all at once by means of a simple interface without providing fail status
 that could result from unused or missing fibers.
- Quickly navigate through individual high-resolution fiber images on demand by selecting fibers in the connector view or simply by swiping
 over the fiber image.

ConnectorMax supports various fiber configurations within multifiber connectors. This feature speeds up the inspection and analysis process by skipping unused fiber locations.

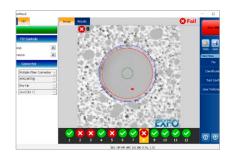




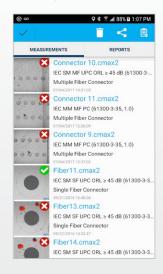


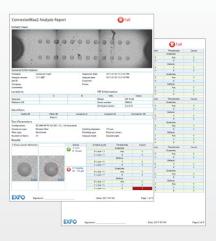






ConnectorMax includes complete documentation capabilities, accessible in the palm of your hand from your mobile device. You can archive your results as well as easily create and share reports within seconds.







MAX-FIP TEST UNIT

The MAX-FIP features the largest screen in the industry, providing the highest magnification level for precise viewing of even the smallest defects on fiber endfaces. Its bright 7-in touchscreen ensures fast and easy operation of the instrument.

MAX-FIP kit can also be equipped with a power meter and visual fault locator (plug-and-play options).

MAX-FIP KEY FEATURES

- · Bright, 7-in touchscreen display
- · Rugged, compact tablet-inspired form factor
- · Power meter and visual fault locator (VFL) (plug-and-play options)
- · Full-day, rechargeable Li-ion battery
- · WiFi and Bluetooth connectivity (plug-and-play options)



The power meter and VFL piece are offered as an easy-to-install option on the MAX-FIP display that's as simple as removing four screws.

PACKAGED FOR EFFICIENCY

- Stylus
- 2 Power meter
- Visual fault location
- 4 10/100 Mbit/s Ethernet port
- 5 Two USB 2.0 ports
- AC adapter
- Home/switch application and
- screen capture (hold)
- Power on/off/standby







EXTENSIVE STORAGE CAPABILITY

The MAX-FIP standard 2 GB internal memory offers extensive storage of up to 4000 fiber certification results, and is expandable using USB memory sticks, optional WiFi and Bluetooth capability for cloud-based storage, and wireless FIP-435B connectivity.



BEST-IN-CLASS AUTONOMY

Take full advantage of the MAX-FIP's amazing eight-hour battery operation that never lets you down, and enables you to complete full-day jobs without having to recharge the unit. Also, save money by not having to pay expensive battery replacement costs associated with other handheld inspection kits on the market operating on standard alkaline batteries.



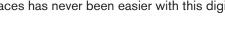


VERSATILE BENCHTOP SOLUTION FOR LABS AND MANUFACTURING

The FIP-430B can be quickly transformed into a benchtop inspection solution by mounting the scope on a desktop support stand (GP-2182, sold as accessory). This leaves your hands free for repetitive manipulations and inspection of fiber jumpers and connectors. This makes the FIP-430B scope a handy solution for the production floor for inspection of both patch cords and bulkheads.

- · Stable hold and rugged design
- · Adjustable angle up to 7 different positions
- Allows male and female connector inspection using the same tool
- · Quick release handle
- · Manufacturing automation using REST API available upon request

Inspecting and analyzing fiber connector endfaces has never been easier with this digital fiber inspection scope.



BRING IT EVERYWHERE WITH THE BELT HOLSTER (OPTIONAL)

GP-2224*

The perfect accessory to carry:

- 1 x FIP-435B unit
- · 2 x IBC cleaner tools
- · A selection of fiber inspection tips
- Smartphone
- FLS-140 VFL (or pen)

HANDS-FREE UTILITY BAG (OPTIONAL)

To help optimize your test process and get maximum performance from your MAX-FIP solution, EXFO offers a hands-free utility bag that ensures secure, hands-free operation of the unit when you are working with fibers, connectors and inspection tools.









MAX-FIP HOOK SUPPORT (OPTIONAL)

The MAX-FIP hook support is an optional accessory that fits any type of fiber cabinet door perfectly, enabling hands-free operation for easier and faster fiber manipulation during the connector certification test process.



Using the optional GP-2176 hook for the MAX-FIP.



^{*}Accessories not included

FIP-400B SPECIFICATIONS

WiFi FIBER INSPECTION SCOPE SPECIFICATIONS (FIP-435B) b			
Size (H x W x D)	55 mm x 39 mm x 207 mm (2 $^3/_{16}$ in x 1 $^1/_2$ in x 8 $^1/_8$ in) $^{\rm c}$		
Weight	0.3 kg (0.66 lb)		
Resolution	0.55 μm		
Camera sensor	Five-megapixel CMOS		
Visual detection capability h	<1 μm		
Field of view h	304 μm x 304 μm (high magnification) 608 μm x 608 μm (mid magnification) 912 μm x 912 μm (low magnification)		
Light source	Blue LED		
Lighting technique	Coaxial		
Capture button	Available on all models		
Magnification button	Available on all models		
Digital magnification	Three levels		
Connector	Micro USB		
Connectivity	WiFi 802.11g		
Frequency band	2.4 GHz		
Smart device OS compatibility ^d	Android 4.4 and above, iOS 9 and above		
Power	1 x removable battery		
Autonomy ^e	≥8 hours		
Recharge time f	≤ 4 h		
Distance range ^g	2.5 m (8.2 ft)		

USB FIBER INSPECTION SCOPE SPECIFICATIONS (FIP-430B) b		
Size (H x W x D)	47 mm x 42 mm x 162 mm (1 $^{7}/_{8}$ in x 6 $^{1}/_{8}$ in x 2 in)	
Weight	0.3 kg (0.66 lb)	
Resolution	0.55 μm	
Camera sensor	Five-megapixel CMOS	
Visual detection capability	<1 µm	
Field of view	304 µm x 304 µm (high magnification) 608 µm x 608 µm (mid magnification) 912 µm x 912 µm (low magnification)	
Light source	Blue LED	
Lighting technique	Coaxial	
Capture button	Available on all models	
Magnification button	Available on all models	
Digital magnification	Three levels	
Connector	Minimum USB 2.0	

- a. -20 °C to 60 °C (-4 °F to 140 °F) with the battery pack.
- b. Typical
- c. Measurement excluding tip and including strain relief.
- d. Software is qualified with Google Nexus, Apple iPhone and Apple iPad devices. Other models are not guaranteed to be 100% compatible.
- e. One (1) test per minute. The scope remains in live mode for 20 seconds during each test.
- f. Using USB AC Adapter. When scope is in use the recharge time may take longer.
- g. WiFi interferences and physical obstacles may affect distance range.
- h. Single fiber connector mode.















GP-2175

FIPT-BOX

GP-3108

GP-2226

GP-2227

INCLUDED ACCESSORIES			
FIP-430B (US	B wired scope)	FIP-435B (wireless scope)	
Video inspection	on scope, bulkhead and patchcord tips	Video inspection scope, bulkhead and patchcord tips	
ConnectorMax	2 software	ConnectorMax 2 software	
FIPT-BOX	Compartmentalized plastic case for tips	FIPT-BOX	Compartmentalized plastic case for tips
GP-3108	Soft pouch	GP-3108	Soft pouch
GP-2175	Protective cap and cord assembly	GP-2175	Protective cap and cord assembly
		GP-2225	USB to Micro USB cable
		GP-2226	Rechargeable battery (quantity: one)
		GP-2227	USB AC adapter

GENERAL SPECIFICATIONS	
Temperature operating	Unit powered by batteries: -10 °C to °C 40 °C (14 °F to 104 °F) Unit connected to USB adapter: 0 °C to 40 °C (32 °F to 104 °F)
Temperature storage	Unit without batteries: -40 °C to 70 °C (-40 °F to 158 °F) Unit with batteries: -20 °C to 60 °C (-4 °F to 140 °F)
Relative humidity	Unit: 0% to 95% non-condensing USB Adapter: 5% to 95% non-condensing for storage. 8% to 90% for operating temperature

MAX-FIP SPECIFICATIONS

MAX-FIP OPTIONAL ACCESSORIES			
GP-302	USB mouse	GP-2177	Hands-free bag for MAX-FIP
GP-1008	VFL adapter (2.5 mm to 1.25 mm)	GP-2178	Right-angle USB adapter cable for MAX-FIP (USB male to USB female)
GP-2001	USB keyboard	GP-2205	DC vehicle battery-charging adapter (12 V)
GP-2016	10-foot RJ45 LAN cable	GP-10-072	Semi-rigid carrying case
GP-2144	USB 16G microdrive	GP-10-061	Soft carrying case
GP-2176	Hook for MAX-FIP		























GP-1008

GP-2001

GP-2016 GP-2144 GP-2176

GP-2177

GP-2178

GP-2205

GP-10-072

GP-10-061



BUILT-IN POWER METER SPECIFICATIONS (GeX) (optional) a		
Calibrated wavelengths (nm)	850, 1300, 1310, 1490, 1550, 1625, 1650	
Power range (dBm) ^b	27 to -50	
Uncertainty (%) °	±5 % ± 10 nW	
Display resolution (dB)	0.01 = max to -40 dBm 0.1 = -40 dBm to -50 dBm	
Automatic offset nulling range b, d	Max power to −34 dBm	
Tone detection (Hz)	270/330/1000/2000	

VISUAL FAULT LOCATOR (VFL) (optional)
Laser, 650 nm ± 10 nm
CW/Modulate 1 Hz
Typical P_{out} in 62.5/125 μ m: $>$ -1.5 dBm (0.7 mW)
Laser safety: Class 2



ConnectorMax 2 SOFTWARE

The following minimum requirements must be met in order to install and run ConnectorMax 2 on a computer:

PC OPERATING SYSTEM COMPATIBILITY AND REQUIREMENTS			
System requirements	Minimum requirements Windows 7 (32 bit and 64 bit)	Minimum requirements Windows 8 (32 bit and 64 bit)	Minimum requirements Windows 10 (32 bit and 64 bit)
Processor	Pentium (1.6 GHz or higher recommended)	Pentium (1.6 GHz or higher recommended)	Pentium (2 GHz or faster)
RAM	512 MB (2 GB recommended)	1 GB for 32; 2 GB for 64 (2 GB or more recommended)	2 GB for 32; 4 GB for 64
Disk space	40 MB	40 MB	40 MB
Other	Latest version of .NET Framework 3.5 DirectX 9.0; USB 2.0, minimum	Desktop applications supported	Desktop applications supported

At 23 °C \pm 1 °C, 1550 nm and FC connector. Battery-operated after 20-minute warm-up.

- a. Typical.
- b. At calibration conditions.
- c. For ±0.05 dB, from 10 °C to 30 °C.



ORDERING INFORMATION

Single fiber and multifiber configuration

FIP-43XB-XX-FIPT-400-MF-MPO-XX-XX

Wi-Fi and USB inspection scope model a -

FIP-430B = Automated analysis digital video inspection scope Automated focus

Automated pass/fail analysis

Triple magnification FIP-435B = Wireless analysis digital video inspection scope Automated focus

Automated pass/fail analysis Triple magnification Autocentering

Base tips ■

APC = Includes FIPT-400-U25MA and FIPT-400-SC-APC UPC = Includes FIPT-400-U25M and FIPT-400-FC-SC

■ Extra FIP-400B tips b

Bulkhead tips

FIPT-400-FC-APC = FCAPC tip for bulkhead adapter FIPT-400-FC-SC = FC and SC tip for bulkhead adapter °

 $\label{eq:fipt-400-LC} \textit{FIPT-400-LC} = \textit{LC} \ \textit{tip} \ \textit{for bulkhead} \ \textit{adapters}$ FIPT-400-LC-APC = LC/APC tip for bulkhead adapter

FIPT-400-MU = MU tip for bulkhead adapters

FIPT-400-WIO — WIO tip for bulkhead adapter d
FIPT-400-SC-APC = SC APC tip for bulkhead adapter d
FIPT-400-SC-UPC = SC UPC tip for bulkhead adapter

FIPT-400-ST = ST tip for bulkhead adapter

Patchcord tips

FIPT-400-U12M = Universal patchcord tip for 1.25 mm ferrules FIPT-400-U12MA = Universal patchcord tip for 1.25 mm ferrules APC

FIPT-400-U16M = Universal patchcord tip for 1.6 mm ferrules

FIPT-400-U20M2 = Universal patchcord tip for 2.0 mm ferrules (D4, Lemo)

FIPT-400-U25M = Universal patchcord tip for 2.5 mm ferrules

FIPT-400-U25MA = Universal patchcord tip for 2.5 mm ferrules APC d

FIPT-400-LC-K = LC tip kit including: FIPT-400-LC: LC tip for bulkhead adapters,

FIPT-400-LC-APC: LC/APC tip for bulkhead adapter,

FIPT-400-U12M: Universal patchcord tip for 1.25 mm ferrules, FIPT-400-U12MA: Universal patchcord tip for 1.25 mm ferrules APC

FIPT-400-LC-K-APC = LC tip kit including: FIPT-400-LC-APC: LC/APC tip

for bulkhead adapter and FIPT-400-U12MA: Universal

patchcord tip for 1.25 mm ferrules APC FIPT-400-LC-K-UPC = LC tip kit including: FIPT-400-LC: LC tip for bulkhead

adapters and FIPT-400-U12M: Universal patchcord tip for

1.25 mm ferrules

Automated multifiber tips

FIPT-400-MF-MPO-UPC = For MPO/UPC connectors 12-24 fibers

Includes: FIPT-400-MPO-BLK and FIPT-400-NZ-MPO

FIPT-400-MF-MPO-APC = For MPO/APC connectors 12-24 fibers

Includes: FIPT-400-MPO-BLK and

FIPT-400-NZ-MPO-APC FIPT-400-MF-MPO-X = For MPO/APC connectors 16-32 fibers

Includes: FIPT-MPO-X-BLK and FIPT-NZ-MPO-X

Extra nozzle for FIPT-400-MF tip

FIPT-400-NZ-MPO = For MPO/UPC connectors 12-24 fibers FIPT-400-NZ-MPO-APC = For MPO/APC connectors 12-24 fibers

FIPT-400-NZ-MPO-X = For MPO/UPC connectors 16-32 fibers

FIPT-400-NZ-OTIP-APC = For OptiTip/APC connectors male and female

FIPT-400-NZ-QODC-12 = For Q-ODC-12/UPC connectors male and female FIPT-400-NZ-QODC-12-APC = For Q-ODC-12/APC connectors male and female

Example when ordering scope with single fiber (SF) tip: FIP-435B-APC-FIPT-400-FC-SC-FIPT-400-U25M

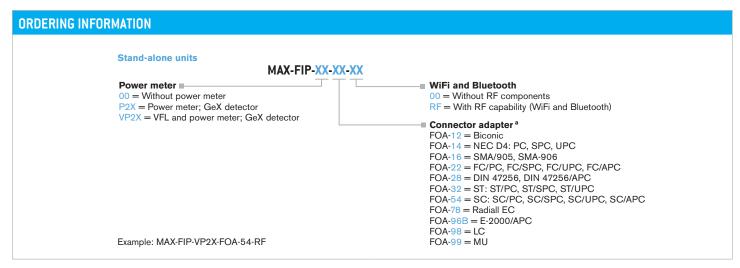
Example when ordering scope with MPO and SF tips: FIP-435B-APC-FIPT-400-MF-MPO-APC-FIPT-400-U25M

- c. Included when UPC base tips are selected.
- d. Included when APC base tips are selected.



a. ConnectorMax2 Mobile software available on the App Store and Google Play™.

b. This list represents a selection of fiber inspection tips that covers the most common connectors and applications but does not reflect all the tips available. EXFO offers a wide range of inspection tips, bulkhead adaptors and kits to cover many more connector types and different applications. Please contact your local EXFO sales representative or visit www.EXFO.com/FIPtips for more information.



a. Available if power meter selected.



ORDERING INFORMATION Kits TK-MAX-FIP-XX-XX-XX-XX-XX Extra FIP-400B tips c Power meter ■ 00 = Without power meter **Bulkhead tips** FIPT-400-FC-APC = FCAPC tip for bulkhead adapter P2X = Power meter; GeX detector FIPT-400-FC-SC = FC and SC tip for bulkhead adapter d VP2X = VFL and power meter; GeX detector FIPT-400-LC = LC tip for bulkhead adapters FIPT-400-LC-APC = LC/APC tip for bulkhead adapter Connector adapter a FIPT-400-MU = MU tip for bulkhead adapters FIPT-400-SC-APC = SC APC tip for bulkhead adapter ° FIPT-400-SC-UPC = SC UPC tip for bulkhead adapter FOA-12 = Biconic FOA-14 = NEC D4: PC, SPC, UPC FOA-16 = SMA/905, SMA-906FOA-22 = FC/PC, FC/SPC, FC/UPC, FC/APC FIPT-400-ST = ST tip for bulkhead adapter FOA-28 = DIN 47256, DIN 47256/APC FOA-32 = ST: ST/PC, ST/SPC, ST/UPC Patchcord tips FOA-54 = SC: SC/PC, SC/SPC, SC/UPC, SC/APC FIPT-400-U12M = Universal patchcord tip for 1.25 mm ferrules FIPT-400-U12MA = Universal patchcord tip for 1.25 mm ferrules APC FOA-78 = Radiall EC FOA-96B = E-2000/APCFIPT-400-U16M = Universal patchcord tip for 1.6 mm ferrules FOA-98 = LCFIPT-400-U20M2 = Universal patchcord tip for 2.0 mm ferrules (D4, Lemo) FOA-99 = MUFIPT-400-U25M = Universal patchcord tip for 2.5 mm ferrules FIPT-400-U25MA = Universal patchcord tip for 2,5 mm ferrules APC e WiFi and Bluetooth ■ 00 = Without RF components Multifiber tips RF = With RF capability (WiFi and Bluetooth) FIPT-400-MTP2 = MTP/MPO UPC tip for bulkhead adapter FIPT-400-MTPA2 = MTP/MPO APC tip for bulkhead adapter Inspection scope model b FIPT-400-MTP-MTR = MTP/MPO Multi-Row UPC tip for bulkhead adapter FIP-430B = Automated analysis digital video inspection scope FIPT-400-MTP-MTRA = MTP/MPO Multi-Row APC tip for bulkhead adapter Automated focus Automated pass/fail analysis Tip kits Triple magnification FIPT-400-LC-K = LC tip kit including: FIPT-400-LC: LC tip for bulkhead adapters, Autocentering $\mathsf{FIP}\text{-}435\mathsf{B} = \mathsf{Wireless}$ analysis digital video inspection scope $^\mathsf{f}$ FIPT-400-LC-APC: LC/APC tip for bulkhead adapter, Automated focus FIPT-400-U12M: Universal patchcord tip for 1.25 mm ferrules, Automated pass/fail analysis FIPT-400-U12MA: Universal patchcord tip for 1.25 mm ferrules APC Triple magnification Autocenterina FIPT-400-U12MA: Universal patchcord tip for 1.25 mm ferrules APC Base tips FIPT-400-LC-K-UPC = LC tip kit including: PC = Includes FIPT-400-U25MA and FIPT-400-SC-APC FIPT-400-LC: LC tip for bulkhead adapters UPC = Includes FIPT-400-U25M and FIPT-400-FC-SC FIPT-400-U12M: Universal patchcord tip for 1.25 mm ferrules Example: TK-MAX-FIP-VP2X-FOA-54-RF-FIP-430B-UPC-FIPT-400-FC-SC-FIPT-400-U25M

- a. Available if power meter selected.
- b. Includes ConnectorMax 2 software.
- c. This list represents a selection of fiber inspection tips that covers the most common connectors and applications but does not reflect all the tips available. EXFO offers a wide range of inspection tips, bulkhead adaptors and kits to cover many more connector types and different applications. Please contact your local EXFO sales representative or visit www.EXFO.com/FIPtips for more information.
- d. Included when UPC base tips are selected.
- e. Included when APC base tips are selected.
- f. RF option mandatory and included with this model.

T+1 418 683-0211 Toll-free +1 800 663-3936 (USA and Canada) **EXFO** headquarters

EXFO serves over 2000 customers in more than 100 countries. To find your local office contact details, please go to www.EXFO.com/contact.

For the most recent patent marking information, please visit www.EXFO.com/patent. EXFO is certified ISO 9001 and attests to the quality of these products. EXFO has made every effort to ensure that the information contained in this specification sheet is accurate. However, we accept no responsibility for any errors or omissions, and we reserve the right to modify design, characteristics and products at any time without obligation. Units of measurement in this document conform to SI standards and practices. In addition, all of EXFO's manufactured products are compliant with the European Union's WEEE directive. For more information, please visit www.EXFO.com/recycle. Contact EXFO for prices and availability or to obtain the phone number of your local EXFO distributor.

For the most recent version of this spec sheet, please go to www.EXFO.com/specs

In case of discrepancy, the web version takes precedence over any printed literature

