

Introducing the TMX High-Speed Data Acquisition System Redefining High Speed

- 17" LCD High-Resolution Touch Screen Display
- Up to 96 Channels
- Dedicated 1 TB Hard Drive for Data Capture
- 800 kHz Sample Rate/Channel
- 100 kHz Bandwidth



That's High Speed Data Acquisition.



Astro-Med, Inc Test & Measurement Product Group

www.astro-med.com/tmx



ASTRO-MED RECORDERS ARE THE EASIEST TO USE DATA ACQUISITION SYSTEMS ON THE MARKET

With the TMX, there's no need to fumble with those awkward buttons or knobs and complicated configurations! The TMX features a high resolution, 17" touch screen display, as well as pre-defined set up options, making test setup a breeze! With the TMX, you will be up and running in no time!

See for Yourself! Check out our online video demo at: www.astro-med.com/tmx

Whatever your test requirements are, the TMX offers a configuration to meet your needs. The TMX accepts a wide variety of inputs in one system.

Do multiple users in your group require different setups? No problem. With the TMX, you can easily create and switch among multiple setup configurations.



SERVICE & SUPPORT

Astro-Med's world-class customer service and technical support teams are second to none. Available 24/7, and located locally no matter where you are in the world, you can be confident the Astro-Med team is behind you anytime, anywhere.

Quick & Easy Setup With the Modular, Field-Configurable TMX

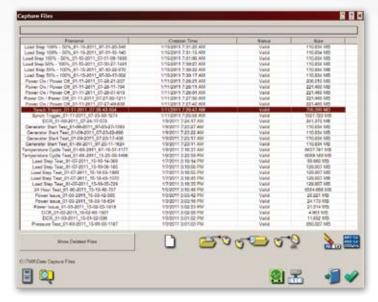
With the TMX's modular inputs, there's no need to purchase extra signal conditioners or struggle with unwieldy set-ups. The TMX accepts a variety of inputs and lets you mix and match different sensors within one test, so you can connect pressure sensors, strain gauges, thermocouples, high voltage and other signals to one system. Best of all, the TMX automatically converts data to Engineering units, giving you your data in units of pressure, strain, temperature, voltage, and more.

Should your requirements change later, the TMX allows for growth, allowing you to add more channels by simply installing input modules.

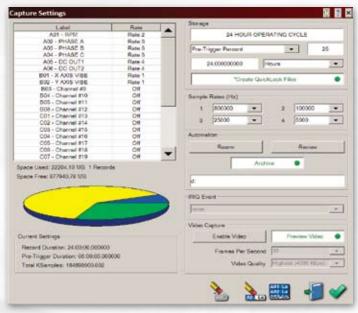
PRECISELY SYNCHRONIZED DATA CAPTURE

Don't Miss a Glitch!

Whether your test runs for 100 milliseconds or 100 hours, the TMX won't miss a glitch. With its dedicated, 1 TB hard drive for data capture, the TMX is ideal for long-term trending and high-speed event detection. Powerful Embedded Scope Capture and intelligent triggering provide low speed trending while simultaneously monitoring and storing highly sampled, time-synchronized events.



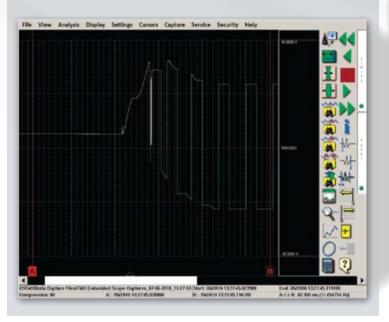
The TMX enables you to stack thousands of data captures on the hard drive.



Astro-Med's powerful **BackChannel™** technology ensures precise synchronization of analog, audio, video and data bus inputs. You will never have to rely on Windows® to synchronize your data.

Embedded Scope Captures

Using the powerful embedded scope capture and intelligent triggering, the TMX provides low speed trending while simultaneously monitoring and storing highly sampled time synchronized transients or events. The TMX will time stamp and embed that important data into the trend recording, assuring that you capture details of critical data.



Multiple Sample Rates

Up to four sample rates can be used per TMX data capture. This allows you to manage file size by assigning higher sample rates to critical signals and lower sample rates to trending signals.

Triggering

The TMX contains advanced triggering capabilities that allow you to start and/or stop a recording based on changes in your input signals. The circular data buffer of the TMX allows you to set and record large amounts of pre-trigger data. Window, level and slew triggering allow you to set up trigger conditions precisely for your application, while logical AND and OR triggering ensure that you trigger only on events that are important to you.

Dedicated Hard-Drive

Unlike Windows-based systems, the TMX features a 1 TB hard drive dedicated solely for capturing data. Removable drives allow your data to be easily transferred and stored securely, leaving no proprietary data on the machine.





FLEXIBLE INPUTS & DATA PROCESSING

The modular, field-configurable TMX accepts all of your inputs, including analog, video, audio, IRIG, CAN bus, MIL-1553 and more, all in one system!

The TMX uses modular analog inputs allowing you to easily configure the system for any testing application. The TMX has many optional analog input modules including Voltage, High-Voltage, Thermocouple, Bridge, and others.



IRIG/GPS

The TMX-IR IRIG/GPS time option provides precise timesynchronization of data, video, and all TMX inputs with other devices.

Video

Why waste time and money on a video recording system for a video record of your important test? The TMX can record 30 frames per second video perfectly synchronized with your analog data. Each frame is linked to a sample point giving you amazing detail of any test.

Audio Notes

Save audio annotation into your data capture giving you a verbal account of your test. Why write notes down when you can speak them and save them with your data capture?

Bus Inputs

The TMX CAN bus and MIL-1553 input options allow your critical bus data to be displayed and recorded with great precision along with your analog signals.

Filtering

The TMX provides the most flexible data filtering options available. The raw unfiltered data is stored to the hard drive, allowing you the choice of pre- or post- data acquisition, low pass, high pass, band pass, and band stop filtering using Bessel, Butterworth or Chebyshev topologies.

Advanced DSP filtering allows you to see your real-time analog data as an RMS measurement, which is ideal for power monitoring applications. The integration and differentiation filter functions provide useful tools for acceleration and deceleration measurement applications.

Hardware Counters

The TMX analog input modules all contain hardware counters that provide Frequency to Voltage (time and cycle based), Pulse Counter, Duty Cycle , Pulse Width and Period Detector measurements.



DISPLAY

Real-time Viewing & Setup

The TMX has a large 17" color display which allows you to view your data in real-time and post capture. Operation of the TMX is quick and easy with the intuitive touch-screen display. Interface icons and menus provide for straightforward setup and operation. There are no switches, pushbuttons or other controls — complete operation is from the touch-screen. And, you can easily customize it to fit your exact needs. This means less setup time and more time for gathering data.

Meters/Gauges/Bar Graphs

The advanced channel meters provide a variety of ways to visually indicate channel activity. View your data numerically or in other visual representations such as a gauge or horizontal/vertical bar, needle and LED readouts.

Cursor Measurements

Placing cursors on the touch screen allows quick measurements of Time, Sample Point, Average, Min/Max & Peak-Peak Slope, RMS, Sum, Sum of Squares, Variance, Standard Deviation & Area.

Scope Mode

Scope mode acts like a digital storage oscilloscope, providing high time-base resolution for viewing high-frequency signals. Scope mode is useful for timing and synchronization analysis, transient capture, and high-speed testing. It can be used while continuously capturing data and monitoring signals on the display.

Alarms

Alarms provide a visual indicator when signals extend below or above specified boundaries. These boundaries are defined by setting up low and high alarm levels. The utility / DIO port provides an alarm output pin that can be used to trigger an external process when alarm conditions for selected signals occur.





REVIEW & POST PROCESSING WITHOUT THE DOWN TIME...

QuickLookTM

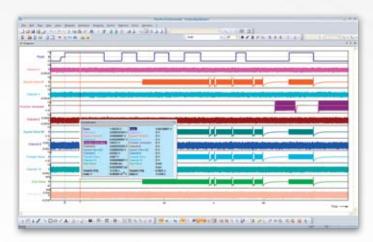
The innovative **QuickLook™** feature calculates compression and expansion factors while recording data allowing you to review GB of data in seconds and scan through large data files quickly and easily.

LookBack™

The TMX's unique **LookBackTM** feature allows you to review data during a capture and also allows the user to transfer previously recorded data without interruption to the active trend capture – truly a time saving benefit.

Exporting Data

The TMX offers a number of ways to archive and export captured data. Data can be exported in our packed binary format – minimizing file size – or a generic ASCII format, which is compatible with most analysis packages. For applications requiring transportable media, the TMX provides eight USB 2.0 ports that open up a world of possibilities. Connect an external hard drive or USB flash drive, and archive GBytes of data at once. You can also connect a USB 2.0 Windows printer for printing screen shots from the recorder.

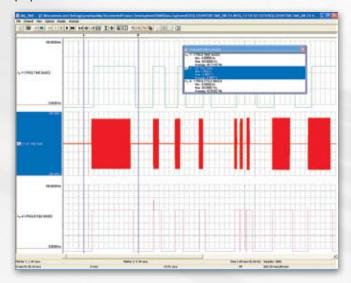


The TMX has an integral 1000BaseT Ethernet port to make exporting data to your PC or network as easy as ever. Simply connect your TMX to a network and upload only the data of interest. The Ethernet connection also provides the capability to control a TMX from a remote location using a suite of host commands.

SOFTWARE

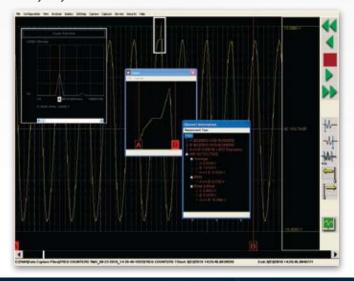
AstroVIEW® X

Each TMX includes free AstroVIEW X PC based data review and analysis program. AstroVIEW X runs on any Windows PC and lets you upload and review data captured on your recorder. AstroVIEW X has built-in analysis and easily converts data into ASCII, Excel®, Mathcad®, DADiSP® and other popular formats.



TMX Offline™

With the TMX Offline software, working with the TMX has never been easier! This powerful software gives you the ability to create setups as well as review data on your PC. Running under Windows XP, Windows Vista or Windows 7, the TMX Offline software gives you all the tools necessary to quickly configure the system, transfer files, review and analyze your data.



HARDWARE CONFIGURATIONS

TMX Portable Data Acquisition System

The TMX is designed to go anywhere your testing sends you. The tough, MIL-STD-810 tested industrial grade package gives you the freedom to bring it onto the production floor or out to a remote site.



TMX-E Expansion Box

The TMX-E Expansion box for the TMX adds up to three additional modules for increased channel count.



The TMX-E Expansion Box requires the TMX base system for operation.

AstroDock™ PC Docking Station

The AstroDock is a two-drive docking station that accepts the removable hard drives from any TMX recorder. The AstroDock connects to your PC via USB 2.0 and provides immediate review capability as well as direct transfer of data capture files to your computer. Simply remove the 1 TByte capture drive from your TMX recorder, plug it into the AstroDock TMX and begin reviewing the data on your PC... all in seconds. Insert a new capture drive in your TMX recorder and continue to record data while you review and archive on your PC. Working with large data files has never been this fast and easy!



TMX-R Rackmount

If you're looking for a high speed data acquisition system to integrate into your test stand, take a look at the TMX-R. The TMX-R is a rackmount version of the TMX data acquisition recorder with all the same features and capabilities. The TMX-R is configured for installation in a standard nineteeninch rack, and features six module slots.







TMX MAINFRAME

MAINFRAME CHASSIS

Maximum Analog Modules Maximum Analog Waveforms Event Inputs (TTL)

3 (6 with optional expansion unit) 48 (96 with optional expansion unit)

Derived Channels

+, -, x,÷, Exponential, Sin, Cos, Tan, √, Absolute Value

DATA ACQUISITION RECORDING

Operational Modes Scope, Review, Real-time (strip-chart) **Recording Method** Internal removable 1 TB SATA disk drive Time Stamp Time and date automatically saved with data **Trigger Point** Amount of pre and post trigger is user adjustable Filterina Low pass, high pass, band pass, band stop, RMS, integration

& differentiation

COLOR DISPLAY

Type Active matrix color LCD (TFT) Viewing Area 17" (43.2 cm) diagonal Resolution 1280 x 1024 Touch Full screen, resistive

COMPLIANCE/ENVIRONMENTAL

Operating Temp 40 to 105 °F (0 to 40 °C) **Operating Humidity** 10 % to 90 % non condensing

Shock MIL-STD-810F Method 516.5, Procedure I Vibration MIL-STD-810F Method 514.5, Procedure I

PHYSICAL

Enclosure Aluminum, with armored end caps **Dimensions** 14.5" (36.8 cm) H x 19" (48.3 cm) W x 7.5" (19.1 cm) D (without handle)

Weight (including 3 modules) 37 lbs (15.78 kg)

INTERFACE

Ethernet 1000BaseT

VGA For displaying data on an external monitor USB 2.0 (8 ports/unit) For external peripherals and file export **Expansion Port** For connection of optional TMX-E

SYSTEM POWER

Input Voltage Range 100 to 264 VAC or 24 VDC @ 11 A

Frequency Range 47 Hz to 63 Hz

TMX OPTIONS—INPUT MODULE SPECIFICATIONS

UNIV-6 UNIVERSAL ISOLATED VOLTAGE MODULE WITH DC BRIDGE

UNIV-6 GENERAL SPECIFICATIONS Channels (per module)

800 kHz (400 kHz with TMX-E) Maximum Sample Rate/Ch Isolation 250 Vrms or DC, Cat II

UNIV-6 SINGLE ENDED VOLTAGE INPUT

Maximum Bandwidth Up to 100 kHz Input Type Isolated, AC/DC coupled **Specified Ranges** 100 mVFS to 800 VFS

UNIV-6 DIFFERENTIAL VOLTAGE INPUT/BRIDGE MEASUREMENTS

Maximum Bandwidth 50 kHz

Input Type Differential, DC coupled **Specified Ranges** 10 mVFS to 2 VFS Excitation Isolated 10 V @ 30 mA

IHVM-6 ISOLATED HIGH VOLTAGE MODULE

Channels (per module) 6

Maximum Sample Rate/Ch 800 kHz (400 kHz with TMX-E)

Maximum Bandwidth 60 kHz

Input Type Isolated Differential 600 Vrms or 1000 VDC, Cat IV Isolation

IBRM-6 ISOLATED BRIDGE MODULE

Channels (per module) 6

Maximum Sample Rate/Ch 800 kHz (400 kHz with TMX-E)

Maximum Bandwidth

Input Type Isolated Differential Isolation 250 Vrms or DC. Cat II

TEDS Capability

IEPE-6 ISOLATED PIEZOELECTRIC SENSOR MODULE

Channels (per module)

Maximum Sample Rate/Ch 800 kHz (400 kHz with TMX-E)

Maximum Bandwidth Up to 30 kHz Input Type Isolated Differential Isolation 250 Vrms or DC, Cat II

TEDS Capability

NIDV-16 NON-ISOLATED DIFFERENTIAL VOLTAGE MODULE

Channels (per module)

Maximum Sample Rate/Ch 200 kHz (100 kHz with TMX-E)

Maximum Bandwidth 40 kHz

Input Type Differential, non-isolated DC coupled

Maximum Rated Input ± 50 VDC (35 Vrms) **Specified Ranges** 80 mVFS to 100 VFS

ITCU-12 ISOLATED THERMOCOUPLE MODULE

Channels (per module)

Input Type Type U miniature thermocouple (12 connectors)

Isolation 250 Vrms or DC. Cat II

Maximum Bandwidth 5 Hz update rate (TC sampled at 2.5 Hz)

J, K, E, T, N, B, R, S Thermocouple Types

TMX OPTIONS—ADVANCED

TMX-R RACKMOUNT VERSION (FITS STANDARD 19" RACKS)

Maximum Analog Modules 6 **Maximum Analog Waveforms**

Dimensions 15.75" (40 cm) H x 18.97" (48.2 cm) W x

17.15" (43.6 cm) D

TMX-VA VIDEO/AUDIO ACQUISITION

Analog Input Type/Connector Composite/BNC **Supported Video Formats** NTSC, PAL

NTSC Capture Rate 30 fps (frames per second) **PAL Capture Rate** 25 fps (frames per second) **Audio Capture Rate** Up to 44.1 kHz

TMX-E EXPANSION CHASSIS

(REQUIRES MAINFRAME CHASSIS FOR OPERATION)

Maximum Analog Modules Maximum Analog Waveforms

Dimensions 14.5" (36.8 cm) H x 19" (48.3 cm) W x

5" (12.8 cm) D

Weight (including 3 modules) 15 lbs (6.8 kg)

TO READ FULL SPECIFICATIONS, PLEASE VISIT

www.astro-med.com/tmx

OR CALL US AT 401-828-4000

CONTACT INFORMATION Astro-Med Industrial Park

> 600 East Greenwich Avenue West Warwick, RI 02893 U.S.A.

Phone: 401-828-4000

Toll-free: 877-867-9783 (U.S.A and Canada only)

Fax: 401-822-2430

Sales e-mail: mtgroup@astromed.com

Specs are subject to change. Registered trademarks belong to their respective companies.