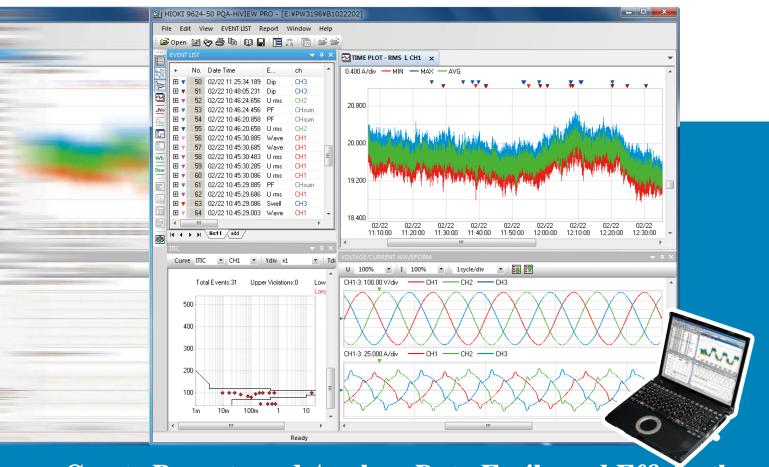


# Analyze Recorded Data from POWER QUALITY ANALYZER <u>PW3198</u>, <u>3197</u>, and <u>3196</u>



## Create Reports and Analyze Data Easily and Efficiently

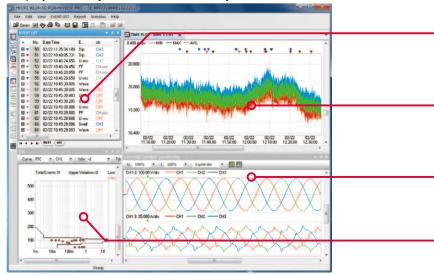




## Support Your Analyses with a Wealth of Functions!

#### **Viewer function**

#### Display and analyze the data recorded by the POWER QUALITY ANALYZER PW3198, 3197, or 3196



#### **Event List Window**

Display a list of power supply failures (events) that occurred.

#### TIME PLOT Window

Display the TIME PLOT (recorded trend) data as well as changes in the voltage/current RMS values, harmonic, and many other parameters.

#### **Event Waveform Window**

Display the waveform of an event that occurred, plus the vector, harmonic, DMM, and instantaneous harmonic values.

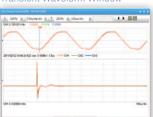
#### ITIC Curve Display Window

Analyze the ITIC (CBEMA) curve (tolerance curve) used in the power quality standards in the United


Status Window



Transient Waveform Window



Inrush Current Event Graph Window



Harmonics TIME PLOT Window



#### **Analysis Capabilities**

Display		PW3198	3197	3196
Event list		V	V	V
TIME PLOT screens	RMS (Voltage, Current, others) Voltage	~	<b>V</b>	V
	Harmonic and inter-harmonic fluctuations	V	_	V
EVENT screens	Voltage waveforms Current waveforms	~	V	V
	Transient over voltage waveforms	V	_	V
	High-order Harmonic Voltage waveforms	<b>/</b>	_	_
	Vector, DMM, Harmonic Graph, Harmonic List	~	_	~

Display		PW3198	3197	3196
ITIC	Tolerance curve	~	_	V
Flicker		V	_	V
EVENT RMS value fluctuations		V	V	V
Inrush Current		V	V	_
Demand and energy consumption		V	V	V
EN50160	Overview, Harmonic, Measurement Results Category	~	_	<b>V</b>
	Signaling	_	_	V
Settings screens		V	V	V

#### Model: PQA-HiVIEW PRO 9624-50

Model No. (Order Code)	(Note)
9624-50	(For the PW3198, 3197/96)

#### Basic specifications

— - mail of parameters		
Compatible devices	POWER QUALITY ANALYZER PW3198, 3197, 3196	
Supplied Media	CD-R ×1	
Operating environ- ment	Computer running under Windows XP/Vista (32-bit), or Windows 7 (32-bit/64bit)	
Data loading	PW3198: Saved binary data, 3197: Saved binary data, 3196: Saved binary data	
Screen display	System, Time plot, Event list, Event data, Cursor function, Fluctuation graph of event voltage, Graph of event inrush currnet (at only PW3198, 3197), Integrated power, Demand	
Copy function	Text data, Screen copy to clip-boad	
Print function	Screen image, A4/ letter size, preview	
CSV convert function	Time plot, Event waveform, Fluctuation of event voltage, Inrush current of event (at only PW3198, 3197), Flicker graph (at only PW3198, 3196), Demand, Integrated power	
Report Generation	Auto output: RMS voltage fluctuation graph, Worst case, Maximum/minimum value list, Voltage total harmonic distortion percentage graph, All event waveforms, Detailed list of all events, other custom output, or detailed output	

[Screen display] Voltage, Transient waveform, Vector, DMM, Harmonic, Zero-, positive- and negative-phase calculations, Flicker graph, Cursor, High harmonic analysis orders (PW3198) [Integrated Power Calculation] Analysis period: 1 - 35 days (PW3198)/31

days (3196), Graph, Consumption/regeneration value, Cursor measurement, Maximum integrated power

[Demand Calculation] Demand period: 5 - 30 minutes, 1 - 12 hours, Analysis period: 1 - 35 days (PW3198)/ 31 days (3196), Demand graph of

consumption value, Average demand, Peak demand, Load ratio [ITIC Window] Event points are plotted on a tolerance curve (event duration versus swell, dip or interruption voltage percentage), Voltage percentage,

Violation count display, Tolerance curve selection [EN50160 Screen] Classification by overview, harmonic, signaling detail (3196) or measurement results

[Data Download] Via LAN

[Saving settings] User-defined ITIC curves, Classification settings for measurement results, or other

Note: Company names and Product names appearing in this catalog are trademarks or registered trademarks of various companies



**HEADQUARTERS** 81 Koizumi, Ueda, Nagano, 386-1192, Japan TEL +81-268-28-0562 FAX +81-268-28-0568 http://www.hioki.com/ E-mail: os-com@hioki.co.jp

HIOKI SINGAPORE PTE. LTD. TEL +65-6634-7677 FAX +65-6634-7477 E-mail: info-sg@hioki.com.sg

### HIOKI KOREA CO., LTD.

TEL +82-2-2183-8847 FAX +82-2-2183-3360 E-mail: info-kr@hioki.co.jp

#### HIOKI USA CORPORATION

TEL +1-609-409-9109 FAX +1-609-409-9108 http://www.hiokiusa.com / E-mail: hioki@hiokiusa.com

Only for the

PW3198 and 3196

http://www.hioki.cn / E-mail: info@hioki.com.cn

#### **DISTRIBUTED BY**