MI Downing Monthly Income Fund

October 2018

Market commentary

In September 2018, the Fund was up 0.25%. while the MSCI UK All Cap Total Return Index was up 0.79%. Key contributors were AdEPT Technology Group (up 16.05%) and FireAngel Safety Technology Group (up 28.57%). Key detractors included Plus500 (down 11.99%) and Maintel Holdings (down 11.78%).

AdEPT reported that in the six months to 30 September 2018, it made considerable progress in expanding its managed service and IT capability. This was made through organic sales from IT and managed services, and from the acquisition of Shift F7. The board is confident that forthcoming interim results in respect of the six months ended 30 September 2018 will support its progressive dividend growth policy and declared an increase of 15.3% over the interim dividend for the comparative period.

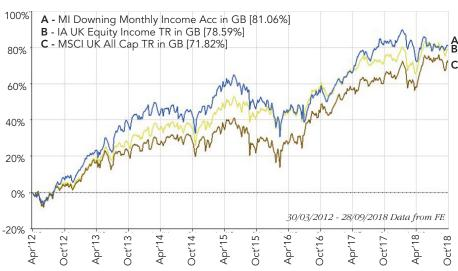
FireAngel, a leading developer and supplier of home safety and connected home products, announced its unaudited interim results for the six months ended 30 June 2018. Management stated that the group's ongoing expansion as a leading provider of integrated safety solutions will continue to support medium to long-term growth. It remains keenly focused on the core product range and markets which underpin near term revenues.

Plus500, a leading online trading platform provider for retail customers to trade contracts for difference (CFDs) internationally, announced that the founders of the company sold 9.4 million ordinary shares in the capital of the company. This was driven in part by demand from institutional investors. The founders will continue to hold in aggregate approximately 8% of the company's issued share capital, and the sale reflects their desire to diversify their investments while raising funds for personal reasons.

Maintel, a leading provider of communications cloud and managed services, announced interim results for the six months to 30 June 2018. Revenue was up 14%, gross profit increased to £18.2 million and adjusted EBITDA was down 2%. Management stated that performance reflected the continuing transformation of the business and the ongoing investment into higher growth areas. The board remains confident in the company's underlying cash flow and long-term prospects.

All performance figures for securities include net reinvested income where applicable. Source: Factset and FE Analytics.

Performance



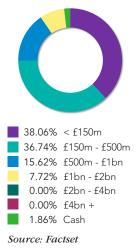
	Cumulative performance			
	6m	1y	Зy	5y
MI Downing Monthly Income Acc	4.51%	-0.86%	23.83%	32.98%
IA UK Equity Income TR index	6.91%	3.43%	27.42%	41.95%
MSCI UK All Cap TR index	8.40%	5.90%	38.83%	42.02%
Quartile ranking	4th	4th	3rd	4th

	Discrete performance				
	2017	2016	2015	2014	2013
MI Downing Monthly Income Acc	16.98%	7.65%	0.84%	1.74%	30.26%
IA UK Equity Income TR index	11.32%	8.84%	6.20%	3.16%	25.20%
MSCI UK All Cap TR index	13.09%	17.29%	0.13%	0.44%	20.62%
Quartile ranking	1st	3rd	4th	3rd	1st

Past performance is not a reliable indicator of future results.

Market Cap Breakdown

Downing



Top 10 Holdings

	% of Fund
Duke Royalty	6.26
Lok'nStore Group	4.89
Photo-Me International	4.74
Ramsdens Holdings	4.64
Warpaint London	4.52
Circle Property	3.90
Maintel Holdings	3.60
Chesnara	3.58
Urban Exposure	3.48
Morses Club	3.41
Total	43.02

Source: Maitland Institutional Services

Key Facts

Fund objective To achieve a high level of income, together with long-term capital growth

Launch date 14 June 2010

Conversion date 1 April 2012¹

IMA sector UK Equity Income

Currency UK Sterling

Types of shares Income & Accumulation

Fund size

(Income & Accumulation shares combined) £48.1m

Yield 5.0%

Income paid

Monthly

Number of holdings 37

Prices as at 28 September 2018		
Accumulation shares:	208.20p	
Income shares:	139.38p	

Charges

Initial charge	0%
Annual management charge	0.75%
Ongoing charges charged to capital	1.00%3

Minimum investment

£1,000
£500
£100

SEDOL and ISIN numbers

Accumulation shares:		
SEDOL	B61JRG2	
ISIN	GB00B61JRG28	
Income shares:		
SEDOL	B625QM8	
ISIN	GB00B625QM82	

ACD

¢

Maitland act as ACD and manage the administration for the Fund

Contact details:

Maitland Institutional Services Ltd Springfield Lodge, Colchester Road Chelmsford, Essex CM2 5PW

www.maitlandgroup.com

Dealing: 034 5305 4215

Investment Manager

Downing LLP was appointed Investment Manager to the Fund on 1 June 2015. Following the change of ACD, the Fund name was changed to MI Downing Monthly Income Fund from 31 March 2017.

Platforms and wraps

AJ Bell Hargreaves Lansdown All Funds James Hay Ascentric Old Mutual Wealth Aviva Novia Cofunds Nucleus Elevate Standard life Fidelity (Inst) Transact Fidelity (FFN) Zurich

¹The conversion date refers to the date the investment objective and policy were changed. ²The historic yield reflects distributions declared over the previous 12 months net of tax as a percentage of the share price, as at the first business day of the current month. The yield will vary and investors may be subject to tax on their distributions. Fund charges and expenses are charged to capital, effectively increasing the distribution(s) for the year by the amount of the charges and constraining capital performance by the same amount. ³Ongoing charges are based on expenses, including annual management charge. This figure may vary. It excludes portfolio transaction costs.The ongoing charges figure as at 31 March 2018 is 1.00% and is currently capped at 1.00%.

Fund Manager - James Lynch

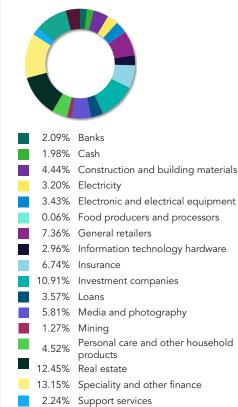
James draws on experience gained in managing an established micro-cap fund as well as time spent as a private equity and venture capital investor.

Investment committee

Stephen Whittaker: Fund Founder & Consultant

John Bearman: Independent Chairman Judith MacKenzie: Non-Independent Member

Sector Breakdown



Source: Maitland Institutional Services

9.62% Telecommunication services

Income Distribution

4.20% Transport

Period to	Income
31/10/2017	0.6013p
30/11/2017	0.4701p
29/12/2017	0.7413p
31/01/2018	0.4053p
28/02/2018	0.7383p
29/03/2018	0.8777p
30/04/2018	0.4577p
31/05/2018	0.4513p
29/06/2018	0.6253p
31/07/2018	0.3228p
31/08/2018	0.6311p
28/09/2018	0.5787p

Source: Maitland Institutional Services and Downing LLP

Statistics correct as at 28/09/2018. Performance figures source: FE Analytics. Fund performance is based on accumulation shares, indices include net reinvested income. Trustnet one-crown rating for the three year performance to 31/07/18, source Trustnet/F.E. Performance figures are for the period from when the investment objective and policy were changed on 1 April 2012, so that the fund was primarily invested in equities. Past performance is not a guide to future returns. The value of the fund and the income from it may go down as well as up, so you may not get back the amount you invested. The tax treatment of the Fund may change and such changes cannot be foreseen.

Important notice

This document is intended for retail investors and their advisers and has been approved and issued as a financial promotion under the Financial Services and Markets Act 2000 by Downing LLP ("Downing"), St Magnus House, 3 Lower Thames Street, London EC3R 6HD. This document is issued by Downing LLP ("Downing") authorised and regulated by the Financial Conduct Authority (Firm Reference No. 545025). Registered in England No. OC341575. The value of your investment, and any income from it, could fall or rise. You may not get back the full amount you invest. Opinions expressed in this document represent the views of the Fund Managers at the time of publication, are subject to change, and should not be interpreted as investment advice. Please refer to the latest Full Prospectus, Key Investor Information Document and Supplementary Information Document before investing; your attention is drawn to the risk factors contained therein. Downing does not offer investment or tax advice.