

### Annual Report of Examinations: Primary Eligibility Pathway 2020

### Introduction

The ARRT offers two eligibility pathways for certification and registration: primary and postprimary. This report summarizes the results of examinations taken through the primary eligibility pathway in 2020 for Radiography (RAD), Nuclear Medicine (NMT), Radiation Therapy (THR), Sonography (SON), and Magnetic Resonance Imaging (MRI). This report uses an annual cycle from January to December that aligns with updates to the content specifications and clinical competency requirements for these exams. During the reported cycle, both the Sonography and Magnetic Resonance Imaging exams could be taken through either the primary or postprimary eligibility pathway. Only results for those taking the exams though the primary eligibility pathway are reported here.

This report summarizes exam volume, first-time candidate exam performance, individual percentile ranks, and school percentile ranks for each examination separately. Each following section presents a brief content outline for the exam and the number of items in each category. Specific results for 2020 are presented including mean scaled section scores, mean total scaled scores, and pass rates as well as charts with historical pass rates and candidate volumes for each exam. Finally, a map detailing first-time candidate volume, mean scaled score, and percent passing for educational programs in each state is included.

Data in this report are not intended to be used as the sole source for educational program evaluation. When interpreting performance at the educational program or state level, it is important to acknowledge that these results are sensitive to multiple factors. These factors may include but are not limited to the number of candidates upon which the means are computed, characteristics of those candidates, educational program admissions criteria, and the emphasis of an educational program's curriculum.

### Interpretation of Scores

**Total Scaled Score:** The ARRT uses scaled scores to report exam results. Total scaled scores can range from 1 to 99.

Scaled scores are desirable because they account for any differences in difficulty between two or more versions of an exam. The use of scaled scores adjusts for differences in exam difficulty such that a given scaled score corresponds to the same level of performance regardless of exam form and permits comparison of exam results over time. Using scaled scores also ensures that those taking different forms are not penalized for taking a slightly more difficult exam.

Scaled scores are sometimes mistaken for percent correct scores. This confusion likely arises because ARRT scaled scores and percentages share a similar range of values. However, a scaled score of 75 does not mean that a candidate correctly answered 75% of the test items.

**Section Scores:** Scaled scores are used to report performance on each section of the exam. The primary purpose of the section scores is to provide general information to candidates regarding their strengths and weaknesses in particular content categories. Section scores can range from 0.1 to 9.9 and are reported in one-tenth point intervals (e.g., 8.1, 8.6). Section scores are intentionally placed on a narrower scale because they are often based on a small number of test



Annual Report of Exams: Primary Eligibility Pathway - 2020

items. Therefore, section scores are not as reliable as the total scaled score and should be interpreted with some caution.

**Passing Score:** A total scaled score of 75 is required to pass all ARRT exams. This pass-fail point, called the "cut score," is established by ARRT's Board of Trustees through a process called standard setting. During the standard setting process, the Board receives input from a panel representing a broad constituency of radiologic technologists. The cut score represents the performance standard required to obtain certification and registration; those who meet or exceed the standard pass the exam. Beginning in 2013, the Sonography exam also requires a section scaled score of 7.5 or greater in both the Abdomen and OB/GYN sections.

Readers interested in more detailed reporting, such as an explanation of ARRT's scaling procedures, or past years' reports are encouraged to visit the <u>exam statistics</u> page on the ARRT website.

### Updates

On January 1, 2020, ARRT began using a new cut score for the NMT examination. Although ARRT will continue to report the exam's cut score as a scaled score of 75, the new cut score requires passing candidates to answer a few more questions correctly than they had to in the past.

Updated content specifications were implemented for the MRI examination on January 1, 2020.

During 2020, the COVID-19 pandemic caused disruptions to ARRT's contracted assessment provider, Pearson VUE. For several weeks, there were no exam appointments in most Pearson Professional Centers. For most of 2020, Pearson Professional Center locations could offer only limited capacity for assessment appointments. Please keep this in mind when interpreting the statistics in this report.



# **Summary Statistics**

#### Exam Volume

Exam	First-time Candidates	Repeat	State	Reinstatement	Total
Radiography	10849	1342	31	280	12502
Nuclear Medicine	285	33	0	1	319
Radiation Therapy	787	126	1	16	930
Sonography	326	93	0	0	419
Magnetic Resonance Imaging	435	80	0	4	519
0,1,2	435	80	0	U 4 m only for state licens	519

Note: The "State" category includes non-ARRT candidates who take an exam only for state licensure. The "Reinstatement" category includes all reinstatement by re-examination candidates.

### First-time Candidate Exam Performance

Exam	Approximate % Correct to Pass	Mean Scaled Score	Pass %		
Radiography	68	83.3	88.2		
Nuclear Medicine	63	82.5	84.6		
Radiation Therapy	68	81.8	84.2		
Sonography*	67	79.5	68.1		
Magnetic Resonance Imaging	66	79.8	74.0		
*The Sonography exam requires a passing candidate to achieve a scaled score of 75 or greater on the					

\*The Sonography exam requires a passing candidate to achieve a scaled score of 75 or greater on the whole exam, and in addition, achieve section scaled scores of 7.5 or greater in both the Abdominal and OB/GYN sections.



Percentile	Scaled Score				
Rank	RAD	NMT	THR	SON	MRI
95	93	94	92	92	93
90	92	91	90	90	91
85	91	90	89	89	90
80	90	89	88	88	89
75	89	88	87	86	87
70	88	87	86	85	86
65	87	86	85	84	85
60	86	85	85	83	83
55	85	84	84	82	82
50	84	83	83	81	82
45	83	82	82	80	80
40	82	82	81	79	79
35	81	81	80	77	77
30	80	79	79	76	76
25	79	78	78	75	74
20	77	77	76	73	72
15	76	74	74	71	70
10	74	72	72	68	65
5	70	67	68	62	61
Note: This percentile rank indicates the percentage of candidates scoring below a specified scaled score. Exams with fewer than 60 candidates are reported with fewer percentile categories.					

# Individual Performance Percentiles (First-time Candidates)



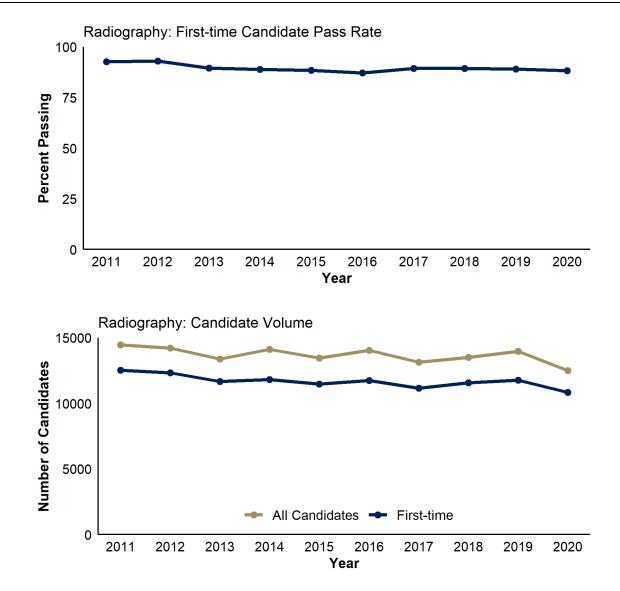
Percentile	Scaled Score				
Rank	RAD	NMT	THR	SON	MRI
95	89	90	88	91	92
90	88	89	87	88	91
85	87	88	86	87	90
80	87	87	86	86	88
75	86	86	85	84	87
70	86	86	84	82	86
65	85	86	84	82	86
60	85	85	84	81	84
55	84	84	83	80	83
50	84	83	82	80	82
45	83	83	82	80	82
40	83	82	81	80	82
35	82	82	81	77	80
30	82	79	80	77	79
25	81	79	79	76	78
20	80	77	78	75	77
15	79	77	76	72	76
10	78	74	75	67	74
5	76	73	73	62	69
Note: This percentile rank indicates the percentage of educational programs below a specified scaled score. Exams with fewer than 60 educational programs are reported with fewer percentile categories.					score.

# Educational Program Mean Performance Percentiles (First-time Candidates)



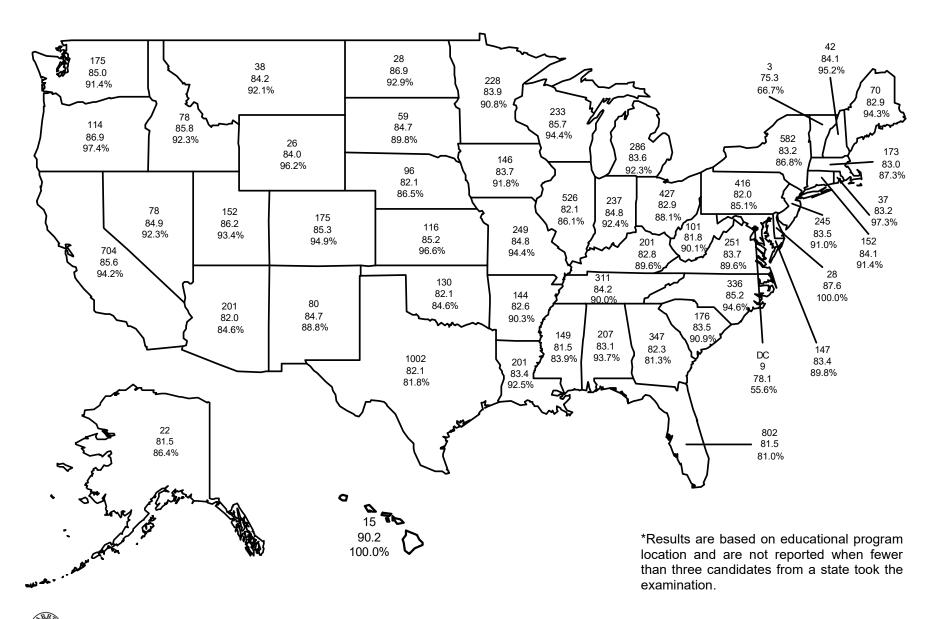
# Exam Performance for Radiography

Content Categories		# Items	Mean Score
Patient Care: Patient Interactions and Management		33	8.4
Safety: Radiation Physics and Radiobiology		22	8.4
Safety: Radiation Protection		31	8.3
Image Production: Image Acquisition and Technical Evaluation		21	8.3
Image Production: Equipment Operation and Quality Assurance		29	8.2
Procedures: Head, Spine, and Pelvis		18	8.4
Procedures: Thorax and Abdomen		21	8.3
Procedures: Extremity		<u>25</u>	8.5
Т	otal	200	83.3
Pass Rate: 88.2%			





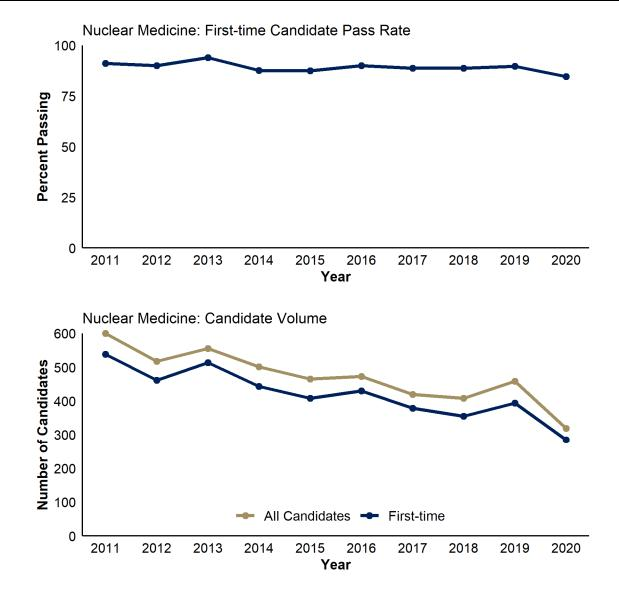
Radiography Number of First-time Candidates, Mean Scaled Score, and Percentage Passing\*





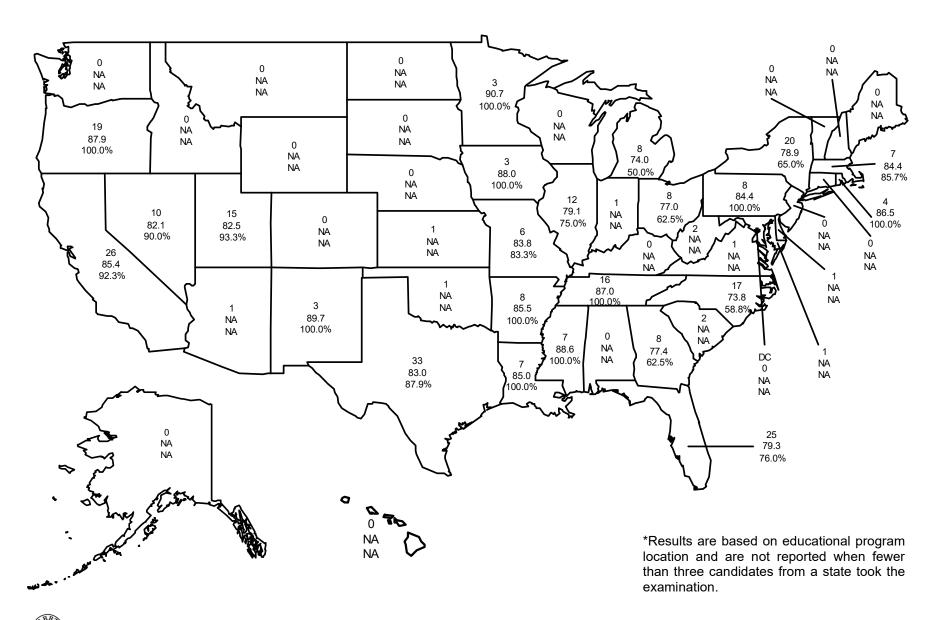
### **Exam Performance for Nuclear Medicine**

Content Categories		# Items	Mean Score	
Patient Care: Patient Interactions and Management		20	8.4	
Safety: Radiation Physics, Radiobiology, and Regulations		22	8.2	
Image Production: Instrumentation		38	8.0	
Procedures: Radionuclides and Radiopharmaceuticals		24	8.2	
Procedures: Cardiac		24	8.4	
Procedures: Endocrine and Oncology		28	8.3	
Procedures: Gastrointestinal and Genitourinary		20	8.5	
Procedures: Other		<u>24</u>	8.2	
т	otal	200	82.5	
Pass Rate: 84.6%				





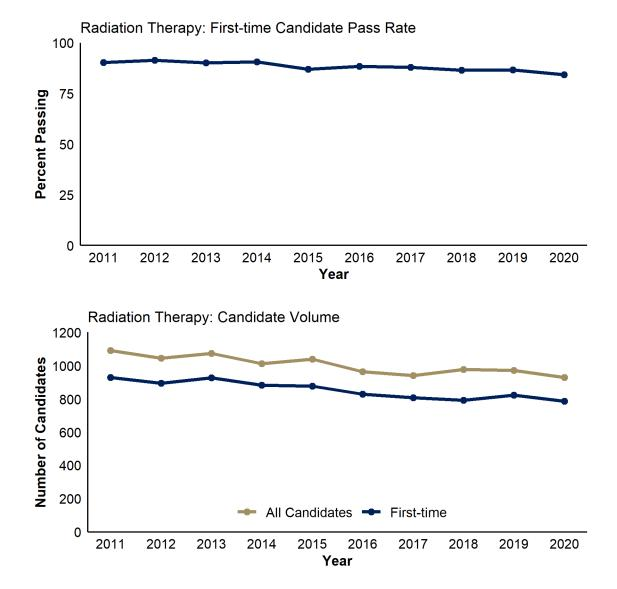
Nuclear Medicine Number of First-time Candidates, Mean Scaled Score, and Percentage Passing\*



Annual Report of Exams: Primary Eligibility Pathway - 2020

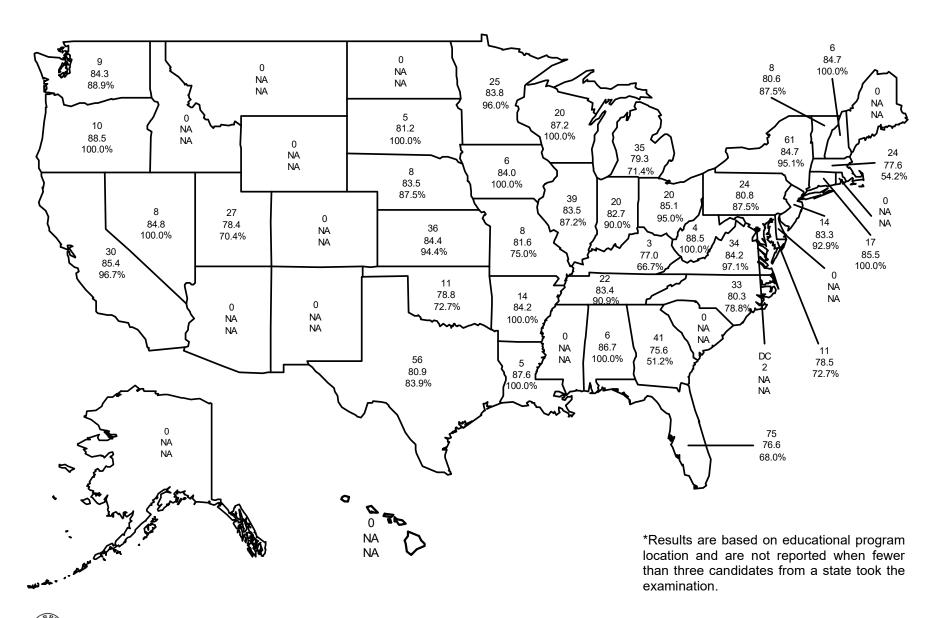
# **Exam Performance for Radiation Therapy**

Content Categories		# Items	Mean Score
Patient Care: Patient Interactions		25	8.4
Patient Care: Patient and Medical Record Management		22	8.0
Safety: Radiation Physics, Equipment, and Quality Assurance		20	7.8
Safety: Radiation Protection		29	7.9
Procedures: Treatment Sites and Tumors		26	8.3
Procedures: Treatment Volume Localization		18	8.2
Procedures: Prescription and Dose Calculation		24	8.0
Procedures: Treatments		<u>36</u>	8.5
	Total	200	81.8
<b>Pass Rate:</b> 84.2%			





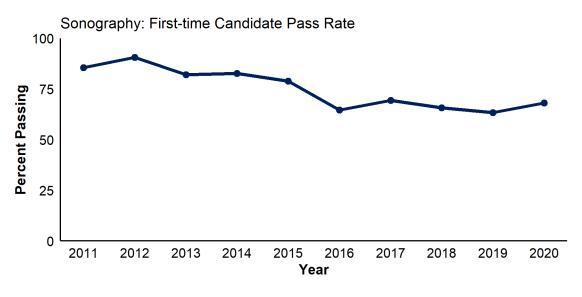
Radiation Therapy Number of First-time Candidates, Mean Scaled Score, and Percentage Passing\*

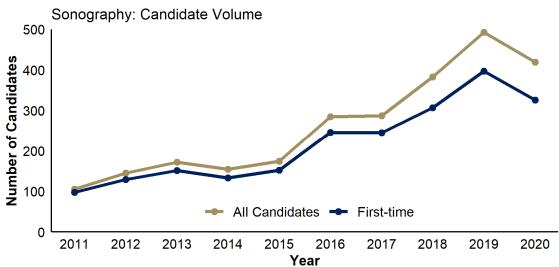




# **Exam Performance for Sonography**

Content Categories	# <b>Item</b> s	Mean Score
Patient Care: Patient Interactions and Management	29	7.8
Image Production: Basic Principles of Ultrasound	50	7.5
Image Production: Image Formation	44	7.8
Image Production: Evaluation and Selection of Representative Images	21	8.5
Procedures: Abdomen	75	8.0
Procedures: OB/GYN	109	8.2
Procedures: Superficial Structures and Other Sonographic Procedures	<u>32</u>	<u>7.7</u>
Total	360	79.5
<b>Pass Rate:</b> 68.1%		







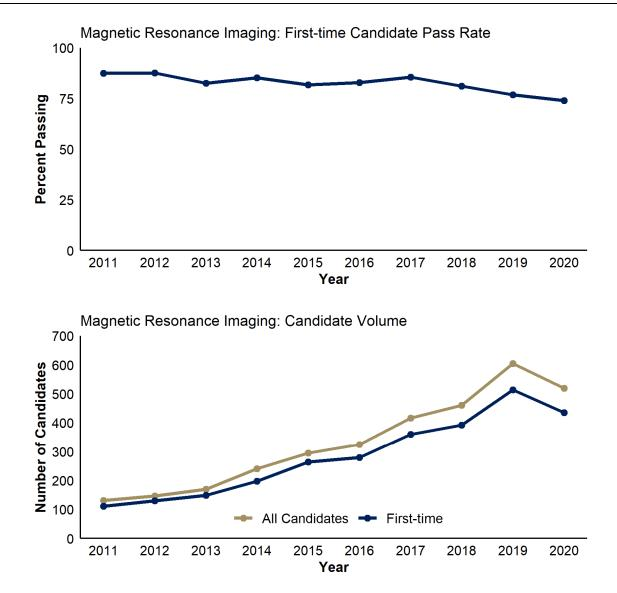
Sonography Number of First-time Candidates, Mean Scaled Score, and Percentage Passing\*





# Exam Performance for Magnetic Resonance Imaging

Content Categories		# Items	Mean Score
Patient Care: Patient Interactions and Management		18	7.6
Safety: MRI Screening and Safety		20	8.1
Image Production: Physical Principles of Image Formation		39	7.9
Image Production: Sequence Parameters and Options		36	8.1
Image Production: Data Acquisition, Processing, and Storage		30	8.0
Procedures: Neurological		25	8.2
Procedures: Body		15	7.8
Procedures: Musculoskeletal		<u>17</u>	8.0
	Total	200	79.8
<b>Pass Rate:</b> 74.0%			





Magnetic Resonance Imaging Number of First-time Candidates, Mean Scaled Score, and Percentage Passing\*



