Principles of Student Behavior Management

Stacy Morgan, M.S.
Co-Founder and CEO
stacy@emergenttree.com

# EMERGENT TREE

www.emergenttree.com



## What are common myths about behavior in schools?

Myth #1 – Schools shouldn't have to address behavior.

Myth #2.1 – If we would just consistently discipline behavior it would go away/get better.

OR

Myth #2.2 – Changing student behavior is all about relationships.

Myth #3 – Teachers are professionals and should be allow to use their expertise to address behaviors in their classroom.

# Tell me about your role...

From your lens how is student behavior impacting your organization?

## Impacts of Student Behavior



LOST INSTRUCTIONAL TIME



TEACHER BURN-OUT AND ATTRITION



COMMUNITY PERCEPTION



RESOURCE ALLOCATION (COST)



SAFETY AND SECURITY

# Addressing the Myths

Ownership Myth



Professional Myth









## OWNERSHIP MYTH: Schools shouldn't have to address behavior.

#### District Overview

22 campuses 14,525 Students

At-Risk 59%

Economic Disadvantage 63%

# Office Discipline Referrals (ODR)

In School Suspension (ISS)

Out of School Suspensions (OSS)

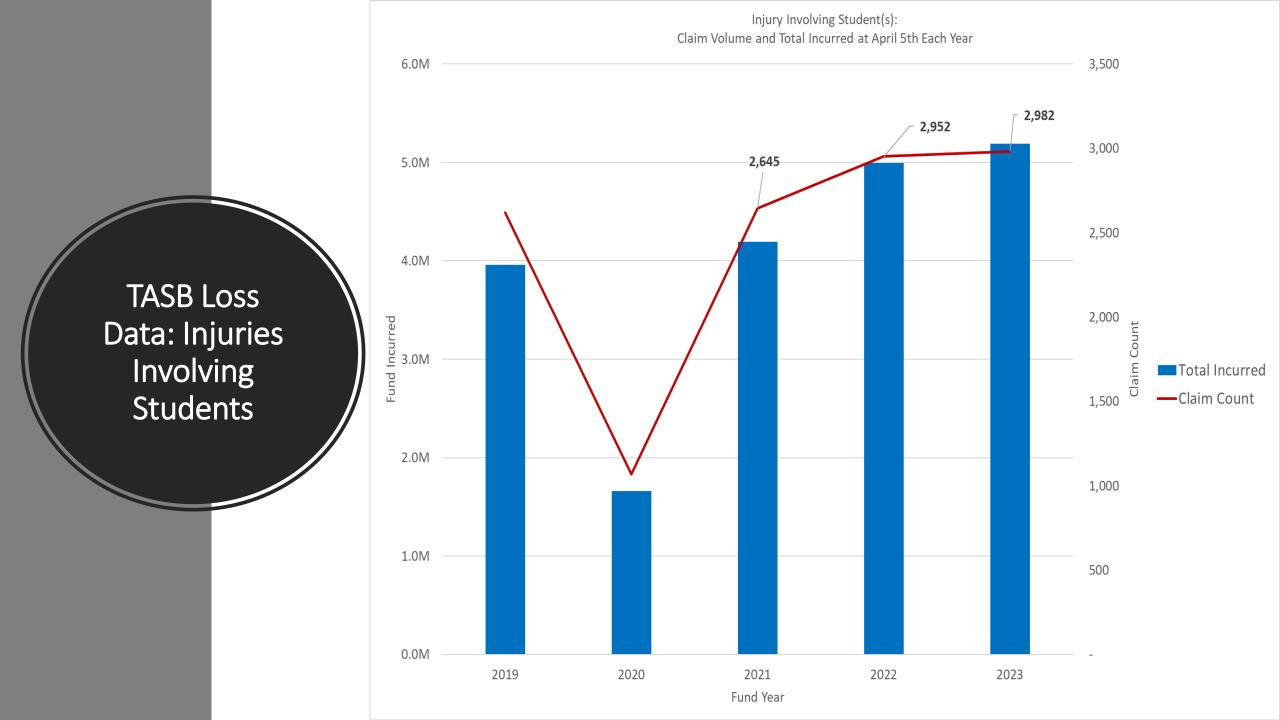
## Teacher Outcomes

Nearly half of teachers leave the profession in the first 5 years.

(Ramos & Hughes, 2020; Freeman, et. al. 2014)

Attrition rates for teachers supporting students with behavioral needs and disabilities is higher than other teacher groups.

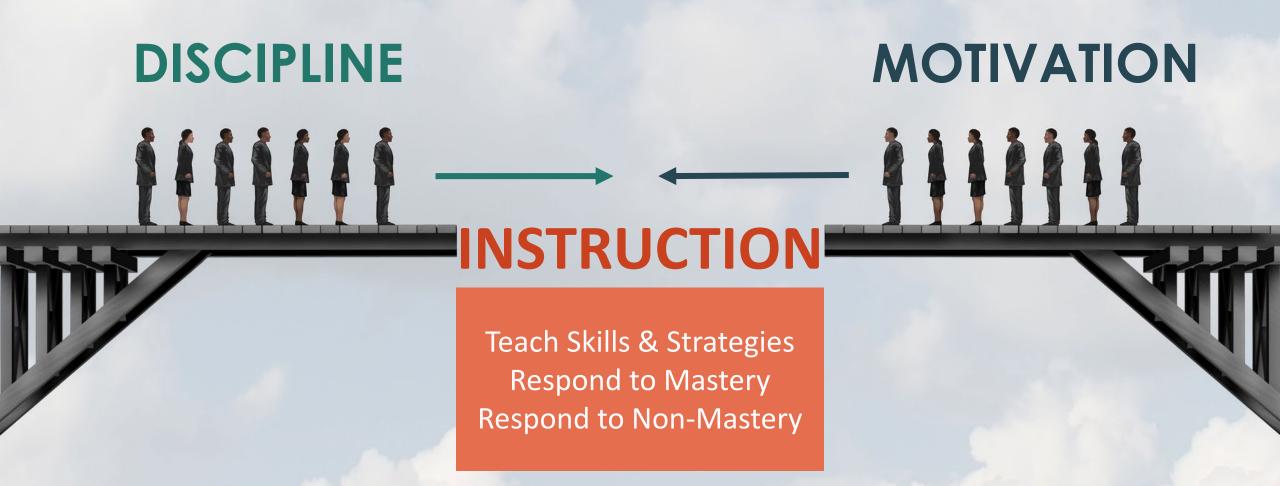
(Gilmour & Wehby, 2019)





### **BELIEF MYTH:**

More discipline or better relationships is the key.



# How do we develop BEHAVIOR skills?



# Beliefs — Thoughts — Actions

# What is your organization's philosophy on behavior?



### PROFESSIONAL MYTH:

Teachers should have autonomy with behavior practices.

## Teacher Outcomes

Working with students with behavior needs increases risk of teacher burn-out.

(Brunsting, Sreckovic, & Lane, 2014)

More than 70% of teachers feel unprepared to address the social, emotional and behavioral needs of their students.

(Wagner et al., 2006)

# Positive Behavior Interventions and Supports

**Restorative Practices** 

District Alternative Education Placement

Restraint and Timeout protocols

Universal Screening Bullying

**Evidence Based Interventions** 

Social Emotional Learning

**Mentoring Programs** 

Guidance Lessons
Teacher training and coaching
Trauma Informed Practices

Classroom Management Progress Monitoring

Mental Health and Wellness Texas Behavior Support Initiative Drug and Alcohol Preventions

Student Support Teams

Suicide Prevention

Discipline responses

Culturally Relevant Practices

Functional Behavior Assessment Behavior Intervention Plans

# Simplicity and Alignment





Photo credit: Shutterstock by Robert Gubbins

#### TIERED BEHAVIOR SYSTEMS TRAY OF SUPPORTS













www.emergenttree.com

# Core Values Matrix:

Just as TEKS are formatted from broad skills to more specific standards, the Core Values Matrix defines broad values into observable action:

Be Safe
Be Respectful
Be Responsible



×	Common Areas						
Matrix	Classroom	Hallway	Playground	Restroom	Cafeteria	Specials: Art, Music or PE	
Be Respectful	- Raise hands to talk  - Listen when others talk  - Use inside voices	- Walk silently - Wave or smile at friends	- Listen to and follow directions  - Inform a teacher when there is a problem	- Knock on stall door before entering	- Talk only to those at your table - Wait your turn	- Raise hands to talk  - Listen when others talk  - Use inside voices	
Be Responsible	- Bring all needed supplies - Complete your homework or class work	- Keep back pack or other belongings on your back - Keep outside doors closed	- Use play equipment as intended  - Return equipment  - Dress for the weather	- Throw all hand towels, toilet paper and other objects in trash	- Eat your own food  - Clean your area  - Keep food, trays and utensils on the table	- Bring all needed supplies or materials	
Be Safe	- Use materials as intended or directed	- Walk single file - Walk on the right side of the hall	- Hands feet and objects to self  - Leave items on the ground  - Down only on the slide	- Wash hands - Hands, feet and objects to self	- Stay seated until dismissed	- Use equipment in the way directed	
Teacher	-Arrive on time  -Come prepared  -Encourage students  -Acknowledge effort	-Walk at the end of the line	- Keep conversation with other staff to a minimum -Stand at your station	- Check restroom before your class leaves - Allow only 3 students in at a time	-Stay with you class through the lunch line -Pick up your class on time	- Remind your students of expectations before arriving at Specials	

# Core Values Matrix: Elementary

	Classrooms	Hallways	Playgrounds	Restrooms	Cateteria
Be Safe	<ul><li>Keep hands feet and objects to self</li><li>Use materials as intended</li><li>Walk in the classroom</li></ul>	-Walk single file  -Walk on the right side of the hall  -Keep outside doors closed	<ul><li>Keep hands feet and objects to self</li><li>Leave items on the ground</li></ul>	- Wash hands - Keep hands, feet and objects to self	<ul><li>Stay seated until dismissed</li><li>Keep hands, feet and objects to self</li></ul>
Be Respectful	<ul><li>Raise hands to talk</li><li>Listen when others talk</li><li>Use inside voices and school language</li></ul>	- Silent voices - Wave or smile at friends	-Listen to and follow directions from monitors -Inform a monitor if there is a problem -Take turns with others	<ul> <li>Knock on stall door</li> <li>before entering</li> <li>Use inside voices and school language</li> </ul>	<ul><li>Talk only to those at your table</li><li>Use inside voices and school language</li><li>Wait your turn</li></ul>
Be Responsible	<ul><li>Bring supplies &amp; use as intended</li><li>Complete tasks or ask for help</li></ul>	- Hold on to your belongings - Put trash in trashcan	<ul><li>Use play equipment as intended</li><li>Return equipment</li><li>Dress for the weather</li></ul>	- Throw all hand towels, toilet paper and other trash in the trashcan	<ul> <li>Eat your own food</li> <li>Clean your area, put trash in trashcans</li> <li>Keep food, trays and utensils on the table</li> </ul>

# Core Values Matrix: Secondary

	Professional	Technology	Common Areas	Social Settings	Transportation
Be Safe	<ul> <li>Use materials as intended or directed</li> <li>Report concerns</li> <li>Keep hands feet and objects to self</li> </ul>	<ul><li>- Know who you are communicating with</li><li>-Protect your personal information</li><li>-Report concerns</li></ul>	<ul> <li>Walk inside the building</li> <li>Stay in designated</li> <li>student areas</li> <li>-Keep outside doors</li> <li>closed</li> </ul>	<ul><li>Remain with the group or chaperones</li><li>Report concerns</li></ul>	<ul> <li>Obey right of way,</li> <li>speed limit, and traffic</li> <li>laws</li> <li>Enter and leave in an orderly manner</li> </ul>
Be Respectful	<ul> <li>Wait your turn to share</li> <li>Listen to others</li> <li>Use a conversational voice and professional word choice</li> </ul>	-Use professional word choice -Think before posting	- Wait your turn - Use a conversational voice and professional word choice	-Use professional word choice -Show good sportsmanship - Speak your opinions but listen to others	-Use professional word choice -Make room for others to sit or pass by
Be Responsible	-Complete assigned tasks -Be on time with materials -Fulfill your commitments	- Use electronics as directed in each setting -Turn off sounds/ringers or use headphones	- Keep track of your belongings - Clean up after yourself	-Dress for success  -Use equipment as intended  -Keep track of your belongings	- Park or wait in designated areas only

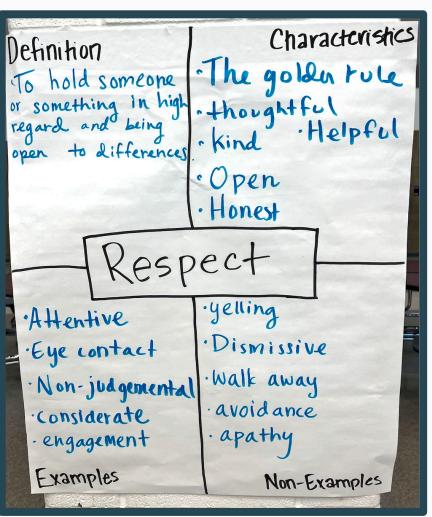
# Core Values **Teaching**

# Emma Haven eighton

Photo Credit: Emergent Tree 2019

### **Example Anchor Charts**







# Pre-planning Responses to VDPs

NON-DISRUPTIVE

**ESCALATED** 

DISRUPTIVE

**CRISIS** 

Photo credit: Steven R. Dewberry, NBC News

# Replace the Ladder with a Toolbox








Photo credit: Shutterstock by donatas1205

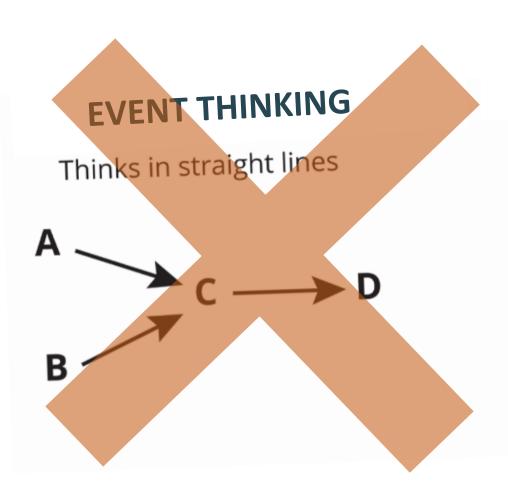
## **Build Your Toolbox**



Photo Credit: Emergent Tree 2019

#### **EXAMPLE: Corrective Strategies Toolbox**

Strategy			Description		
Minor Behaviors		Proximity	Movement of staff towards the source of the problem. Often does not require staff any verbal interaction.		
	Non- Disruptive	Praise Peers	Verbal statement of acknowledgment for a pee or group of students engaging in the desired replacement behavior.		
		Non-Verbal Cues	Signals to cue students back to a task without using words. Example cues include finger put to lips or pointing towards a resource.		
	Disruptive	Speak & Spin	Verbal redirection of student back to task. Includes calm restatement and non-threatening body posture. Staff turn and walk away.		
		Private Conversation	Calm and confidential conversation between staff and student. Includes restatement of expectations and offer of support.		
		Take a Redo	Cuing student to practice the skill or strategy again with guidance. May include modeling from staff.		
Major Behaviors	Escalated*	Neutralizing Routine	Mental cues and strategies for staff to calm the own emotions before engaging with the studen		
		De-escalation Scripts	Simple questions to validate student emotions prompt strategies and space to calm down.		
	Crisis*	Crisis Response Protocol	Campus procedure for indicating the need for assistance and to keep all students safe.		



How are we going to respond?



Defined Core Values





Proactive & Preventative



Responsive & Instructional



Acknowledgment of Core Values



Skill Instruction of Core Values



Restorative Process

© 2024 Emergent Tree Education

# What can you do in your role to support behavior in your organization?

- Make space to talk about beliefs.
- Focus on prevention before response.
- Create systems not suggestions.
- Learn the Science of Behavior and its application in schools.

# Questions?

Stacy Morgan
Co-Founder
stacy@emergenttree.com

**CE Code: VQGL** 

