Welcome

Bling It Up









Presented by:





What are they and how can I use them?



• Rhinestones - a diamond simulant made from rock crystal, glass or acrylic with facets



• Rhinestuds - metal with facets and painted for shine



• Nailheads - not faceted

- All are applied with a heat press
- Printwear Magazine "by adding a little bling, you can add \$10 to your selling price!"



Who Wants Them?

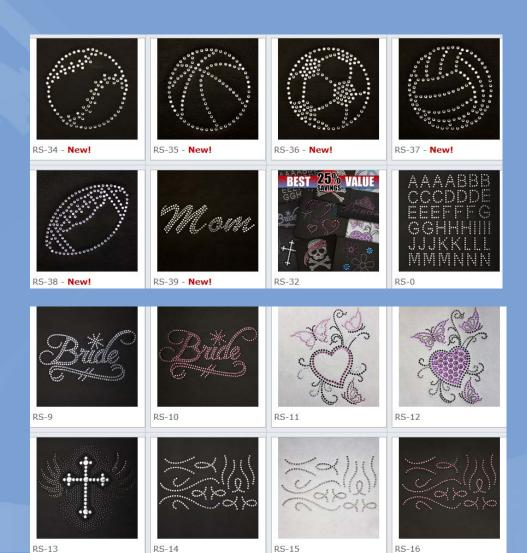


- Largest Market Cheer and Dance Teams
- Fashion Brides, One of A Kind Tees
- Number one request from our customers is for Sports Team
- Spirit wear for moms, Girl's Athletics
- Schools great look for female students!





- Easily combines with custom
 Transfers
- Alphabet Sheets to create custom phrases/names
- Custom Rhinestones researching possibility, may be coming soon





How To Use with Screen Printed Transfers

• "Sprinkle" outside of print area





How To Use with Screen Printed Transfers

• We have over 150 layouts than can be incorporated with our 40 stock rhinestones










Faux Rhinestone

 Using screen printed glitter ink and a dot pattern to give the effect of rhinestones







Glitter

- Screen printed
- Can print almost any art
- Available in silver, gold, red, blue, green and pink
- Can combine glitter colors on one transfer









Metallic Inks

- Inks with metal flakes in them to give them sparkle
- Available in Metallic Silver, Metallic Gold and Metallic Graphite
- Express Names[™] now available in Metallic Silver and Metallic Gold









Reflective

Stock Reflective Transfers

 3M Scotchlite meets ANSI/ISEA 107, CSA Z96 and EN 471 standards

• Can be customized by combining with screen printed transfers and applied at the same time.



REF-1 POLICE

3" tall x 10.75" wide 5 pack - \$15.00

REF-2 STAFF

3" tall x 10.75" wide 5 pack - \$15.00

REF-3 SECURITY

3" tall x 10.75" wide 5 pack - \$15.00

REF-4 FIRE

3" tall x 8.25" wide 5 pack - \$15.00

REF-5 EMS

3" tall x 8" wide 5 pack - \$15.00





Pearl Prints™

- Screen printed transfer in soft metallic colors
- Pearl Copper, Pearl Gold, Pearl Green, Pearl Blue, Pearl Pink and Pearl Purple







Foil



1. Apply transfer



2. Cut foil, sold in sheets and by the roll



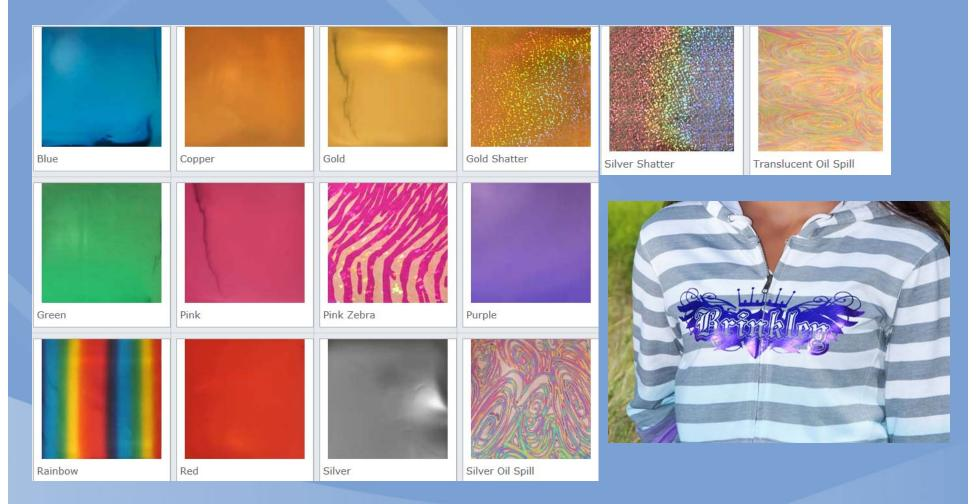
3. Cover transfer with foil and apply



4. Peel foil, only adheres where ink transfer had been applied



Foil





Tip: When using foil, order your screen printed Goof Proof® transfer in an ink color similar to your foil color

Mixed Media



Comparison of Bling



Metallic Silver Silver Glitter Silver Foil



Thank You for Attending

Next GGG Webinar

- CorelDRAW® Session Three Working with Text
- Tuesday April 23, 2013
- 2:00 PM 3:00 PM
- Sponsor: Imprintables Warehouse

Next Transfer Express GGG Webinar

- Work It! Selling to more than Schools and Teams
- Thursday May 9, 2013
- 2:00 PM 3:00 PM

What topics you would like to see covered in a Transfer Express webinar?

Email them to: info@transferexpress.com



Info@greatgarmentgraphics.com www.greatgarmentgraphics.com

