



#### Starting Your Own T-Shirt Line



#### What We Will Cover

- How to print your T-shirts
- How to create or submit your art
- How to price
- Where to sell your shirts



#### Make It Legal

- You are starting a business be sure you have the proper licensing - retail tax id or sellers license
- Easy to obtain, small fee, \$25 in Ohio, typically given the same day online through your state
- This will allow you to buy wholesale and sell retail the key to success!

Ohio Depo	irtment of		FOR STATE USE ONLY  ST 17  Rev.
<b>LOJITAXA</b>	TION		Account Number Assigned Check I
P.O. Box 182215 • Col tax.ohio.gov • Fas: (61-			Effective Date Filing Frequency
A	pplication for Trai	nsient Vendor	's License
	er identification no.	Social security no.	Ohio corporate charter no.
Please print.			
If you are a foreign corporation,	give Ohio certificate number		
Check type of ownership:     (50) LLC	(10) Sole owner (20 duciary (70) LLP	Partnership (3	0) Corporation (40) Association (100) Business trust
2. When did you or will you be	egin making taxable sales in	Ohio? (mm/dd/yy)	
Are you obtaining this licent place of business? Yes		orary place of busines	s in a county in which you have no fixed
4. Provide NAICS code and s	tate nature of business activ	ty.	(For most current NAICS listing, visit us at tax.ohio.gov)
			van da di lax.ono.gov)
5. Legal name(Corporation, sole	owner, partnership)		
Trade name or DBA			
7. Primary address	address of corporation, sole owner	er or partnership. City	State ZIP
	_		
(Home/office phone no.)	(Home/office fax no.)	(E	Business phone no.)
Mailing address (If different from		City	State ZIP
9. How much sales tax do you	u expect to collect each mor	th? (06) Less than \$	\$200 (01) \$200 or greater
10. If this application is for a ne	w registration due to change	in ownership, please	list the old account number.
11. If you operate as a corpora	tion or partnership, list appro	priate names, addres	ses and social security numbers below.
			Social security no.
	Street City	State	ZIP Social security no.
President/Partner	Street City	state	ZIP Social security no.
Name			
President/PartnerName  Vice Pres/PartnerName	Street City	State	ZIP Social security no.
Vice Pres/PartnerName	Street City	State	ZIP Social security no.
Vice Pres/Partner	Street City	State	ZIP Social security no.
Vice Pres/Partner	Street City	State	ZIP
Vice Pres/Partner	Street City	State	ZIP
Vice Pres/Partner Name Secy/Treas/Partner Name I hereby declare the above to	Street City o be true and correct to th	State se best of my knowl	ZIP
Vice Pres/Partner	Street City	State se best of my knowl	ZIP



## Printing Choices Screen Print Your Own



Advantage: Complete control

Disadvantage: Messy, space, high start up cost \$10,000, high learning curve



### Printing Choices Direct To Garment

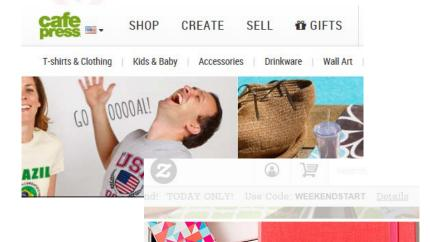


Advantage: Can print one at a time, complete control

Disadvantage: High start up cost \$25,000, high learning curve



#### Printing Choices Fulfillment Center



Zazzle

Advantage: No start up cost, can sell one at a time

Disadvantage: No control over quality (you don't even see the finished shirt before it is sent on your behalf)

Packaging advertises the service instead of your company

High cost, low profit



## Printing Choices Contract Printer



Advantage: No investment

Disadvantage: Less profits, turnaround and cost based on who you hire, can be slow and expensive, you need to have a set amount pre-printed before you

know if it sells



## Printing Choice Heat Print



#### Advantage:

- Low start up cost all you need is a heat press
- Print on demand in 4 seconds
- Control inventory
- Can print whatever is ordered tote bag, sweatshirt, T-shirt as needed (try same art on different items)
- Fast delivery, high profits
- Use sheets to print several designs at once

Disadvantage: Minimum order 5-10



## Heat Printing What You Can Print



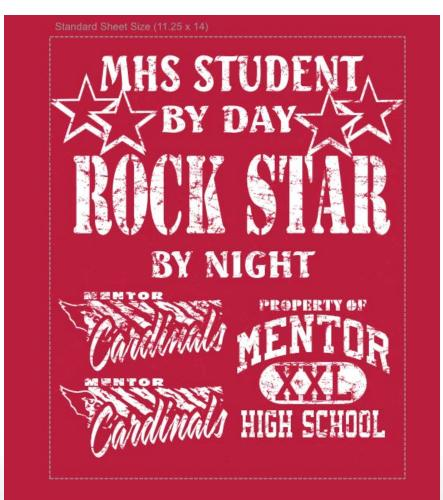
What you can heat print: T-shirts, sweatshirts, sweatpants, lounge pants, koozies, towels, flags, shoes, caps, tote bags, cinch sacks, mouse pads, shoes, pillows, director's chairs. Whatever can lay flat in a press can be heat printed!



## Heat Printing What Are Sheets?

Whatever will fit on the paper (11.25 x 14) in the same color or colors, is the same price!

From this sheet you can print 4 items!





#### The Art

If you have the art:

Can be submitted online for easy ordering

Consider protecting your ideas and art with copyright and trademarks, legalzoom.com is a great resource
Cost is about \$600 so when starting you need to invest in protection or the brand itself



A few successful clothing lines




## The Art Easy View - A Free Design Tool





# The Art Easy View - A Free Design Tool







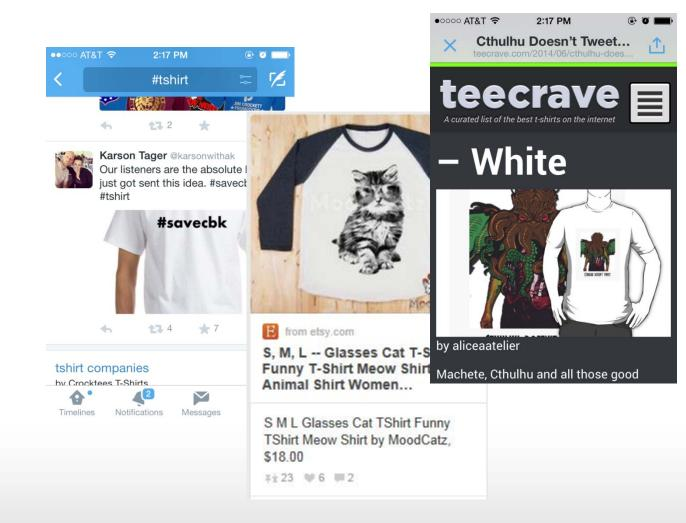
**Event Shirts** 

Best marketing tool is a portable booth at the event





Social Media
Use Facebook, Pinterest,
Twitter and Instagram



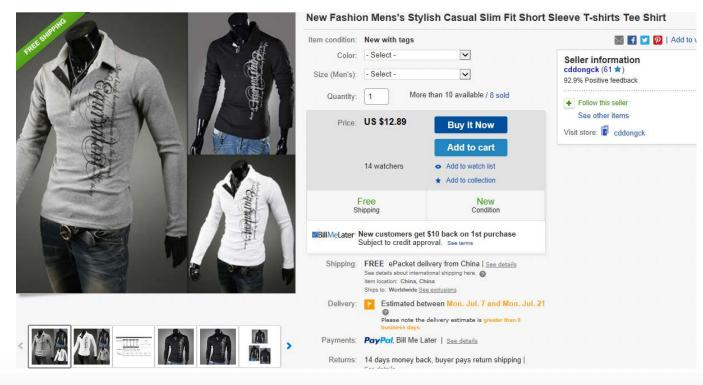


Purchase space on website or print of target. For example, if you created a running design you would look for running sites and magazines and purchase a small ad space



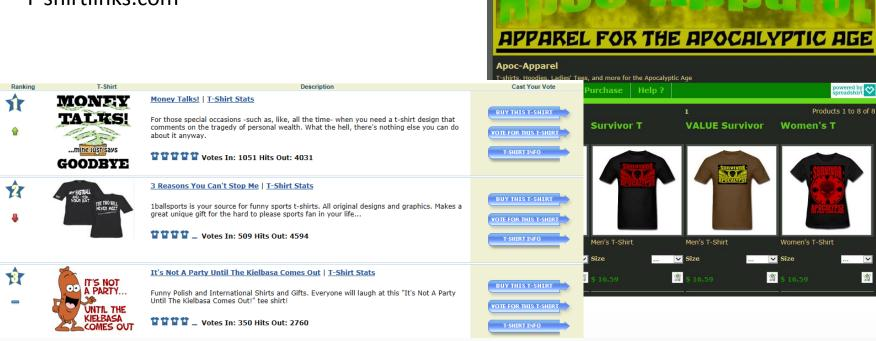


Start Ebay Store or create your own site





List on T-shirt sites
T-Shirtcountdown.com
T-shirtlinks.com





Don't forget offline outlets Flyers Business Cards Press Release







# Selling Your Shirts Packaging

- Helps you stand out from the competition
- Can help generate reorders, additional purchases
- Include hang tags or custom label
- Purchase low cost custom stickers to put on your box



Great example of good packaging - company name is Johnny Cupcake and shirts are shipped in cake box!



Example of a custom label - use extra space on your sheet to print these for free!



#### **Pricing**

#### Basic Formula Shirt Cost + Print Cost x 2=Retail Price

Other Factors affecting cost:

- Uniqueness of your design
- Timing of your event (example: on Draft Day, "Johnny Cleveland" shirts could easily sell for \$25 each!)
- Captive audience (example: Concert shirts sell for \$25-\$35 each)
- Competition



#### Conclusion

#### Do you have more questions??

- Email us info@transferexpress.com
- Read our Blog
- Watch our videos and previous webinars
- Trade Shows

Contact us:

Phone: 1-800-622-2280

Fax: 1-800-833-3877

Email: info@transferexpress.com

Web: TransferExpress.com

Our Blog: http://blog.transferexpress.com/





#### Thank You for Attending

#### **Next Transfer Express Webinar**

- Back to School, Back to Custom Printing Profits
- Thursday, August 14
- 2:00 PM 3:00 PM

What topics you would like to see covered in a Transfer Express webinar?

**Email them to:** info@transferexpress.com



1-800-622-2280