



THERMOCOUPLE CABLE CATALOGUE

WHY CHOOSE TEXCAN?

Our expertise lies in providing solutions tailored to each customer's individual needs. Texcan has been a leader in the wire and cable industry since 1978, consistently going above and beyond to serve our customers. As one of the largest wire and cable suppliers in Canada, Texcan specializes in serving the electrical market and offers an extensive range of products and specialized services.

LOCAL INVENTORY

WHAT YOU WANT, WHEN YOU NEED IT!

Texcan takes pride in our extensive inventory, offering a diverse selection of wire and cable options to meet customers' specific requirements. We prioritize convenience, ensuring that our customers have easy access to the products they need, when they need them.

LOCAL EXPERTISE WITH A GLOBAL PRESENCE

Texcan is a proud member of the Sonepar Group. Founded in 1969, the Sonepar Group of companies is an independent family-owed company and global market leader in B to B distribution of electrical products, solutions, and related services.

PRODUCT SOURCING

Texcan's preferred partners are selected based on their reputation for excellence, reliability, and expertise in their respective fields. These partnerships are built on mutual trust, shared values, and a commitment to delivering exceptional customer experiences. By collaborating with industry-leading manufacturers and suppliers, Texcan ensures that it consistently offers outstanding products and solutions to its diverse customer base.

















LIVE 24/7, 365 DAY EMERGENCY SUPPORT

Texcan recognizes the crucial importance of continuous, year-round operations. We understand that during emergencies, disruptions can pose significant risks and expenses. That's why we are fully committed to delivering prompt assistance whenever it is required. Our dedicated team is available 24/7 to provide live help, ensuring that your operations can swiftly resume without any unnecessary delays. To access our live assistance. simply call our toll-free number, 1.800.665.1025.

We are ready to provide the support you need, anytime, anywhere.



ENGINEERING SUPPORT

By choosing Texcan, you gain access to our dedicated in-house engineering and product management team, along with manufacturer support for your project. The sooner you engage us, the greater the value we can provide.

When you collaborate with us, we can assist in reviewing your bill of materials, ensuring accuracy and efficiency. Our team specializes in streamlining cabling specifications, optimizing designs, and technical compliance throughout the project life cycle. Our expertise allows us to streamline processes and enhance overall project efficiency.



TABLE OF CONTENTS

		Page No.
Thermocouple Cable		4
Standard Design Features		5
Type JX 300V	XLPE ACIC	6
	XLPE	7
Type KX 300V	XLPE ACIC	8
	XLPE	9
Metric Conversions		10

To Place an Order - For many of the products in the catalogue, you will find everything that you need to place an order. Should you need any assistance or require special orders, please contact your sales representative. A complete list of our sales offices can be found on the back cover of this catalogue.



Thermocouple Cable

Introduction

Thermocouple cable connect a thermocouple, which has sensors for measuring or monitoring temperatures for accurate readings, to instrumentation controls. Depending on makeup features they are robust, durable and suitable for use in a diverse range of applications. The conditions of measurement, including temperature range, environment, response and service life determine the type of thermocouple wire to be used in a specific application.



Applications

Thermocouple cables are used for diverse measuring applications, especially in the industrial marketplace. Applications vary from general use, such as Power Generation on electrical equipment, to specific industry use, such as Petroleum processing, Pulp & Paper, OEM as well as Mine sites. Thermocouple cables are suitable for any installation that requires accuracy in above and below ground monitoring of thermocouple applications.

Specifications

- CSA FT4
- CSA C22.2 No. 239
- CSA C22.2 No. 38
- CSA C22.2 No. 174
- H.L. B, C, D Rated
- Class I Zone 1 (Div 1)
- Class I Zone 2 (Div 2)
- Class II (Div 1)
- Class II (Div 2) Hazardous Locations
- ANSI/MC 96.1
- H.L. B, C, D Rated

*Refer to CE Code for details

CAUTION NOTICE

In case of fire, well maintained early warning smoke detectors will give an alarm long before non-metallic coverings become combustible. However, the Electrical and Electronic Manufacturers Association of Canada has suggested that all purchasers of PVC insulated / jacketed products be advised of the following:

- Non-metallic coverings of electrical cables can burn and may transmit fire when ignited.
- Burning non-metallic coverings may emit acid gases which are toxic and may generate dense smoke.
- Emission of acid gases may corrode metal in the vicinity e.g. sensitive instruments and reinforcing rods in cement.

The installer and/or user assumes all liability for the consequences of the installation and/or use of any of the products in violation of any applicable law, regulation, or code.



Standard Design Features



Thermocouple Cable

Texcan stocks thermocouple cables in shield, non-shield, armoured, non-armored, stranded as well as solid pairs complete with a variety of insulations and jackets.

XLPE ACIC Type JX – CSA approved. A solid JX Thermocouple alloys conductor with positive (white) iron, negative (red) copper-nickel/constantan number coded pairs and Cross-Linked Polyethylene (XLPE) Type RW90 insulation. An aluminum/mylar tape shield complete with drain wire (multi-pair only) and an overall aluminum/mylar tape shield with 7 strand drain wire. In addition, these ACIC cables come complete with Aluminum Interlocked Armour (AIA) and a low temperature (-40°C) flame and sunlight resistant Polyvinyl Chloride (PVC) black jacket.

XLPE Type JX – CSA approved. A solid JX
Thermocouple alloys conductor with positive (white) iron, negative (red) copper-nickel/constantan number coded pairs and Flame Retardant (FR), Cross-Linked Polyethylene (XLPE) Type RW90 insulation. An aluminum/mylar tape shield complete with drain wire (multi-pair only) and an overall aluminum/mylar tape shield with 7 strand drain wire. Also a low temperature (-40°C) flame and sunlight resistant Polyvinyl Chloride (PVC) black jacket.``

XLPE ACIC Type KX – CSA approved. A solid KX Thermocouple alloys conductor with positive (yellow) chromel, negative (red) alumel number coded pairs and Cross-Linked Polyethylene (XLPE) Type RW90 insulation. An aluminum/mylar tape shield complete with drain wire (multi-pair only) and an overall aluminum/mylar tape shield with 7 strand drain wire. In addition, these ACIC cables come complete with Aluminum Interlocked Armour (AIA) and a low temperature (-40°C) flame and sunlight resistant Polyvinyl Chloride (PVC) yellow jacket.



XLPE Type KX – CSA approved. A solid JX
Thermocouple alloys conductor with a positive (yellow)
chromel, negative (red) alumel number coded pairs and
Flame Retardant (FR), Cross-Linked Polyethylene (XLPE) Type
RW90 insulation. An aluminum/mylar tape shield complete
with drain wire (multi-pair only) and an overall aluminum/
mylar tape shield with 7 strand drain wire. Also a low
temperature (-40°C) flame and sunlight resistant Polyvinyl
Chloride (PVC) yellow jacket.

Thermocouple Types

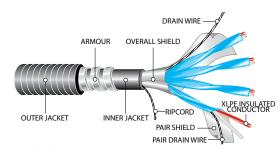
In this catalog, Texcan references two common types of thermocouple cables used in extension grade; Type KX & Type JX. There are many types of thermocouples, each with its own unique characteristics in terms of temperature range, durability, vibration resistance, chemical resistance, and application compatibility. Type J, K, T, R, & E types are amongst these listings.

Contact a Texcan Wire and Cable Specialist for a solution that fits your needs.



Thermocouple Extension Armoured Cable

XLPE ACIC Thermocouple Cable 300V Type JX XLPE/AIA/PVC



SPECIFICATIONS

- · CSA FT4
- CSA C22.2 No. 239
- CSA C22.2 No. 38
- CSA C22.2 No. 174
- H.L. B, C, D Rated
- Class I Zone 1 (Div 1)
- Class I Zone 2 (Div 2)
- · Class II (Div 1)
- Class II (Div 2) Hazardous Locations
- ANSI/MC 96.1

CONSTRUCTION

Conductor: Solid JX Thermocouple alloys

Colour Code: Positive (white) iron, negative (red) copper-nickel/constantan number coded pairs

Insulation: Cross-Linked Polyethylene (XLPE) Type RW90

Individual Shield: (Multi-Pair Only) aluminum/mylar tape shield complete with

drain wire

Overall Shield: Overall aluminum/mylar tape shield with 7 strand drain wire

Armour: Aluminum Interlocked Armour (AIA)

Outer Jacket: Low temperature (-40°C), flame and sunlight resistant Polyvinyl

Chloride (PVC), black

Suitable For Use In: 90°C wet, 105°C dry

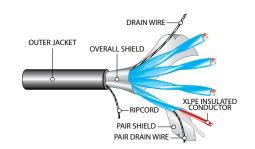
Part Number	AWG	No. of	Insulation	Thickness	Approximat	e Diameter	Net W	eight eight	Minimum Bend Radius
Part Number	Size	Pairs	in.	mm.	in.	mm.	LB/MFT	KG/KM	(in.)
6-91156X-1801-JX	18	1	0.025	0.635	0.647	16.434	162	241	11.646
6-93256X-1802-JX	18	2	0.025	0.635	0.810	20.574	250	372	14.587
6-93256X-1804-JX	18	4	0.025	0.635	0.882	22.403	301	448	15.869
6-93256X-1806-JX	18	6	0.025	0.635	1.014	25.756	400	595	18.254
6-93256X-1808-JX	18	8	0.025	0.635	1.066	27.076	453	674	19.192
6-93256X-1812-JX	18	12	0.025	0.635	1.254	31.852	670	997	22.569
6-93256X-1824-JX	18	24	0.025	0.635	1.575	40.005	1026	1527	28.354
6-91156X-1601-JX	16	1	0.025	0.635	0.669	16.993	176	262	12.042
6-93256X-1602-JX	16	2	0.025	0.635	0.850	21.590	279	415	15.300
6-93256X-1604-JX	16	4	0.025	0.635	0.959	24.359	368	548	17.269
6-93256X-1606-JX	16	6	0.025	0.635	1.074	27.280	464	690	19.323
6-93256X-1608-JX	16	8	0.025	0.635	1.132	28.753	575	856	20.369
6-93256X-1612-JX	16	12	0.025	0.635	1.336	33.934	789	1174	24.048
6-93256X-1624-JX	16	24	0.025	0.635	1.714	43.536	1277	1900	30.852

Note: All dimensions are nominal and are subject to normal manufacturing tolerance. Specifications are subject to change without prior notice.

Thermocouple Extension Cable



XLPE Thermocouple Cable 300V Type JX XLPE/PVC



SPECIFICATIONS

- · CSA FT4
- CSA C22.2 No. 239
- CSA C22.2 No. 38
- ANSI/MC 96.1
- · Class I Zone 2 (Div 2)
- Class II (Div 2) Hazardous Locations

CONSTRUCTION

Conductor: Solid JX Thermocouple alloys

Colour Code: Positive (white) iron, negative (red) copper-nickel/constantan

number coded pairs

Insulation: Flame Retardant (FR) - Cross-Linked Polyethylene (XLPE) Type RW90 Individual Shield: (Multi-Pair Only) aluminum/mylar tape shield complete with

Overall Shield: Overall aluminum/mylar tape shield with 7 strand drain wire

Outer Jacket: Low temperature (-40°C), flame and sunlight resistant Polyvinyl

Chloride (PVC), black

Suitable For Use In: 90°C wet, 105°C dry

Part Number	AWG	No. of	Insulation	Insulation Thickness		e Diameter	Net Weight		Minimum Bend Radius
rai i Nullibei	Size	Pairs	in.	mm.	in.	mm.	LB/ MFT	KG/KM	(in.)
6-11156X-2001-JX	20	1	0.030	0.762	0.299	7.595	37	55	3.600
6-11156X-1801-JX	18	1	0.030	0.762	0.315	8.001	43	64	5.670
6-13256X-1802-JX	18	2	0.030	0.762	0494	12.548	98	146	8.899
6-13256X-1804-JX	18	4	0.030	0.762	0.603	15.316	149	222	10.854
6-13256X-1806-JX	18	6	0.030	0.762	0.716	18.186	210	313	12.890
6-13256X-1808-JX	18	8	0.030	0.762	0.774	19.660	255	380	13.925
6-13256X-1812-JX	18	12	0.030	0.762	0.977	24.816	389	579	17.577
6-13256X-1824-JX	18	24	0.030	0.762	1.331	33.807	686	1021	23.962
6-11156X-1601-JX	16	1	0.030	0.762	0.337	8.560	52	77	6.066
6-13256X-1602-JX	16	2	0.030	0.762	0.534	13.564	120	179	9.612
6-13256X-1604-JX	16	4	0.030	0.762	0.651	16.535	185	275	11.713
6-13256X-1606-JX	16	6	0.030	0.762	0.776	19.710	263	391	13.959
6-13256X-1608-JX	16	8	0.030	0.762	0.839	21.311	322	479	15.102
6-13256X-1612-JX	16	12	0.030	0.762	1.059	26.899	495	737	19.057
6-13256X-1624-JX	16	24	0.030	0.762	1.450	36.83	883	1314	26.100

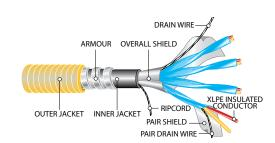
Note: All dimensions are nominal and are subject to normal manufacturing tolerance. Specifications are subject to change without prior notice.





TEXCAN Thermocouple Extension Armoured Cable

XLPE ACIC Thermocouple Cable 300V Type KX XLPE/AIA/PVC



SPECIFICATIONS

- CSA FT4
- CSA C22.2 No. 239
- CSA C22.2 No. 38
- CSA C22.2 No. 174
- H.L. B, C, D Rated
- · Class I Zone 1 (Div 1)
- · Class I Zone 2 (Div 2)
- · Class II (Div 1)
- · Class II (Div 2) Hazardous Locations
- ANSI/MC 96.1

CONSTRUCTION

Conductor: Solid KX Thermocouple alloys

Colour Code: Positive (yellow) chromel, negative (red) alumel number coded pairs

Insulation: Cross-Linked Polyethylene (XLPE) Type RW90

Individual Shield: (Multi-Pair Only) aluminum/mylar tape shield complete with

drain wire

Overall Shield: Overall aluminum/mylar tape shield with 7 strand drain wire

Armour: Aluminum Interlocked Armour (AIA)

Outer Jacket: Low temperature (-40°C), flame and sunlight resistant Polyvinyl

Chloride (PVC), yellow

Suitable For Use In: 90°C wet, 105°C dry

Part Number	AWG	No. of	Insulation	Thickness	Approximat	te Diameter	Net W	/eight	Minimum Bend Radius
Part Number	Size	Pairs	in.	mm.	in.	mm.	LB/ MFT	KG/KM	(in.)
6-91178X-1801-KX	18	1	0.025	0.635	0.647	16.434	162	241	11.646
6-93278X-1802-KX	18	2	0.025	0.635	0.810	20.574	251	374	14.587
6-93278X-1804-KX	18	4	0.025	0.635	0.882	22.403	302	449	15.869
6-93278X-1806-KX	18	6	0.025	0.635	1.014	25.756	402	598	18.254
6-93278X-1808-KX	18	8	0.025	0.635	1.066	27.076	456	679	19.192
6-93278X-1812-KX	18	12	0.025	0.635	1.254	31.852	675	1004	22.569
6-93278X-1824-KX	18	24	0.025	0.635	1.575	40.005	1035	1540	28.354
6-91178X-1601-KX	16	1	0.025	0.635	0.669	16.993	177	263	12.042
6-93278X-1602-KX	16	2	0.025	0.635	0.850	21.590	280	417	15.300
6-93278X-1604-KX	16	4	0.025	0.635	0.959	24.359	370	551	17.269
6-93278X-1606-KX	16	6	0.025	0.635	1.074	27.280	468	696	19.323
6-93278X-1608-KX	16	8	0.025	0.635	1.132	28.753	581	865	20.369
6-93278X-1612-KX	16	12	0.025	0.635	1.336	33.934	797	1186	24.048
6-93278X-1624-KX	16	24	0.025	0.635	1.714	43.536	1293	1924	30.852

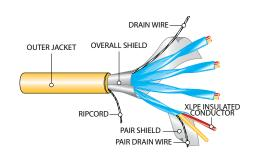
Note: All dimensions are nominal and are subject to normal manufacturing tolerance. Specifications are subject to change without prior notice.



Thermocouple Extension Cable



XLPE Thermocouple Cable 300V Type KX XLPE/PVC



SPECIFICATIONS

- · CSA FT4
- CSA C22.2 No. 239
- CSA C22.2 No. 38
- ANSI/MC 96.1
- Class I Zone 2 (Div 2)
- Class II (Div 2) Hazardous Locations

CONSTRUCTION

Conductor: Solid KX Thermocouple alloys

Colour Code: Positive (yellow) chromel, negative (red) alumel number coded pairs Insulation: Flame Retardant (FR) - Cross-Linked Polyethylene (XLPE) Type RW90 Individual Shield: (Multi-Pair Only) aluminum/mylar tape shield complete with

Individual Shield: (Multi-Pair Only) aluminum/mylar tape shield complete with

drain wire

Overall Shield: Overall aluminum/mylar tape shield with 7 strand drain wire

Outer Jacket: Low temperature (-40°C), flame and sunlight resistant Polyvinyl

Chloride (PVC), yellow

Suitable For Use In: 90°C wet, 105°C dry

Part Number	AWG	No. of	Insulation	Thickness	Approximat	te Diameter	Net W	eight eight	Minimum Bend Radius
rai (Nullibei	Size	Pairs	in.	mm.	in.	mm.	LB/ MFT	KG/KM	(in.)
6-11178X-2001-KX	20	1	0.030	0.762	0.299	7.595	38	57	3.600
6-11178X-1801-KX	18	1	0.030	0.762	0.315	8.001	43	64	5.670
6-13278X-1802-KX	18	2	0.030	0.762	0.494	12.548	99	147	8.899
6-13278X-1804-KX	18	4	0.030	0.762	0.603	15.316	151	225	10.854
6-13278X-1806-KX	18	6	0.030	0.762	0.716	18.186	212	316	12.890
6-13278X-1808-KX	18	8	0.030	0.762	0.774	19.660	258	384	13.925
6-13278X-1812-KX	18	12	0.030	0.762	0.977	24.816	394	586	17.577
6-13278X-1824-KX	18	24	0.030	0.762	1.331	33.807	696	1036	23.962
6-11178X-1601-KX	16	1	0.030	0.762	0.337	8.560	52	77	6.066
6-13278X-1602-KX	16	2	0.030	0.762	0.534	13.564	121	180	9.612
6-13278X-1604-KX	16	4	0.030	0.762	0.651	16.535	188	280	11.713
6-13278X-1606-KX	16	6	0.030	0.762	0.776	19.710	267	397	13.959
6-13278X-1608-KX	16	8	0.030	0.762	0.839	21.311	328	488	15.102
6-13278X-1612-KX	16	12	0.030	0.762	1.059	26.899	503	749	19.057
6-13278X-1624-KX	16	24	0.030	0.762	1.450	36.830	899	1338	26.100

Note: All dimensions are nominal and are subject to normal manufacturing tolerance. Specifications are subject to change without prior notice.





AWG to Metric Conversion Chart

AWG	mm²	AWG	mm²	A
28	0.08	14	2.08	
26	0.13	12	3.31	
24	0.20	10	5.26	
22	0.32	8	8.37	
20	0.52	6	13.30	3
18	0.82	4	21.15	4
16	1.31	3	26.66	- 2

AWG	mm²
2	33.63
1	42.41
1/0	53.51
2/0	67.44
3/0	85.03
4/0	107.22
250	126.68

Length Conversions

From	То	Multiply By
Kilometers	Miles	0.06214
Meters	Feet	3.2808
Meters	Inches	39.3701
Meters	Yards	1.0936
Centimeters	Inches	0.3937
Centimeters	Feet	0.03281
Millimeters	Inches	0.03937
Millimeters	Mils	39.3701
Mils	Inches	0.001

From	То	Multiply By
Miles	Kilometers	1.6093
Yards	Meters	0.9144
Feet	Meters	0.3048
Feet	Centimeters	30.48
Inches	Meters	0.0254
Inches	Centimeters	2.54
Inches	Millimeters	25.4
Inches	Mils	1000.0
Mils	Millimeters	0.0254

Mass Conversions

From	То	Multiply By
Kilograms	Pounds	2.205
Kilograms	Short Tons	0.0011
Grams	Grains	15.4323
Grams	Ounces	0.0352

From	То	Multiply By
Pounds	Kilograms	0.4535
Short Tons	Kilograms	907.1848
Grains	Grams	0.0647
Ounces	Grams	28.3495

Length & Mass Conversions

From	То	Multiply By
KG/KM	LBS/MFT	0.6719
LBS/MFT	KG/KM	1.488

Temperature Conversions

From	То	Multiply By
Celsius	Fahrenheit	(°C x 9/5) + 32
Fahrenheit	Celsius	(°F - 32) x 5/9



INDUSTRIES WE SERVE

































CABLE MANAGEMENT PROGRAM

CUSTOM TAGGING

We offer custom reel tags with project specific item identifiers and details, easing material management. Options include weather-proof, colour-coded stainless steel, printed RFID, or project specific templates.

LOCAL AND INTERNATIONAL LOGISTICAL EXPERIENCE

Our team ensures your shipping standards, including custom packaging, are monitored, and met while keeping your project schedule in mind.

SPECIALIZED PACKAGING

We can custom pack orders according to almost any specifications. Whether it's specified reel sizes, bug-free reels, or shrink wrapped pallets, we make sure it's packed right.

LAGGING

For long-distance transit, including export, bad weather, and rough terrain, we use wood covers or other suitable durable packaging to protect the reels.





WIRE & CABLE LINE CARD

Building Wire

- AC90 Armoured Cable
- Fire Alarm Cable
- ACWU Armoured Cable
- NMD90/NMWU90 Cable
- Solid/Stranded Bare Copper
- · SIMpull Solutions®
- RW90/RWU 90 CU / AL
- T90 CU/TW75/TWH/TWU
- · Grounding Cable
- · Pump Cable
- · Copperweld Cable

Control Cables

- Multi-conductor
- Armoured/Unarmoured Portable Control Cable
- **Shielded Control Cable**
- Custom Bundling/Armouring

Communication

- Computer Cable
- Inside/Outside Plant Wire
- Telephone Cable
- Plenum Cable
- Direct Burial

Data Cables

- Category 5E, 6, 6A, 7 Rated Cable
- Co-Axial/Twin-Axial Cable
- Ethernet Cable
- Network Cable
- Patch Cords (Copper/Fiber Optic)
- Armoured Data Cable

Electronic Cables

- **Armoured Cable**
- Audio/Visual Cable
- Broadcast Cable
- Coaxial/Twin-Axial Cable
- Low Capacitance Wire
- Plenum Wire
- Precision Video Wire
- Industrial Automation Cable
- · Belden® Classics & NewGen

Fiber Optic Cables

- SM/MM
- Loose Tube, Tight Buffer
- Indoor/Outdoor/Riser/ADSS
- Armoured/Non-Armoured
- Hybrid Fiber
- Specialty XPRLTM/RLTM

Instrumentation

- Armoured/Unarmoured Aluminum/Interlocked Steel
- Multi-conductor/Pairs/Triads
- · Shielded/Unshielded
- · Thermocouple Wire

Marine Cables

- **Boat Cable**
- **Shipboard Cable**
- Offshore Rig/Marine Cable

Mining Cables

- **Blasting Wire**
- Mine Power Feeder Cable
- · Portable Power Cable
- Type W, G, GGC, SHDGC (2KV to 35 KV)
- Trailing Cable
- Cable Assemblies
- Vertical Riser Cable
- Reeling Cable
- DLO (Diesel Locomotive Cable)

Portable Cords

- **High Temperature Cable**
- Ultraflex™ Low Temperature Cord
 Ultraflex™ Extension Cord
- Retractile Cord
- Type: SJOOW, SOOW, SJTOW, STOW
- Welding Cable
- Stage Lighting
- Landscape Lighting
- Multi-conductor
- Jumper Cable

Power Cables

- ACSR/AAC Linewire
- High Voltage Power Cable (69-300kv)
- TECK 90 HL Cable (600V-35KV)
- Overhead Service (NS75 / NS90) Duplex, Triplex, Quadruplex
- **Underground Service**
- Variable Frequency Drive (VFD) Cable
- Tray Cable (5KV-35KV) - Power Cable (NFPA. 130) Underground Distribution
- Utility Hydro Cable
- Airquard™ Cable

Specialty Products & Cords

- 2-Hour Fire Rated VITALink® Cable
- 2-Hour Fire Rated Duralife® Cable · Coil Lead Wire
- European Cables (CE & VDE approved)
- Extra Flexible Portable Cable

Transportation

Traffic Signal Cable CLMTO/IMSA

- Heat Trace Cables & Accessories
- Low Smoke Zero Halogen Cable Parallel Conductor Cord
- RPVU90 Solar Cable
- SIS Switchboard Wire

Catenary Cable

Signal Cable

Track Wire

Messenger Cable

· Traction Power Cable

- · Small Diameter Flexible Control (SDN)
- **Automotive Cable**
- **Battery Cables**
- Guy Wire & Strand
- Mil Spec Hookup Wire Pendant Cables/Festoon
- Teflon® Insulated Wire TEW Equipment Wire
- Tracer Wire
- Trailer Cable **TR64**

Additional Services & Accessories

Tools & Equipment

 Material Handling & Storage Cable Pulling & Fishing

Power Management

- Extension Cords
- · Temporary Power Distribution

- Lighting
- Area Lights String Lights
- · Temporary Overhead Lighting

Connectors

- Armoured Cable Connectors
- Explosion-proof Connectors
- Strain Reliefs Metal & Nylon Tray Cable Connectors

- **Accessories**
- · Hardware, Lugs, Cable Ties
- 3M Accessories
- Cold Shrink Splices and Terminations
- Heat Shrink Splices and Terminations
- Full Line of Accessories Available High Voltage Termination Kit
- Split Loom

Value Added Services

- Custom-Built Cables
- Cable Management Program
- Specialized Technical Assistance
- 24/7 Emergency Shipping Service · International Export Services
- Custom Cables/Printing/Cutting
- Paralleling/Lagging/Tagging
- Bundling/Armouring · Bar Coding and Inventory Tracking
- · State-of-the-Art Distribution Centre

Visit our website at **Texcan.com** and social media @TexcanCanada

VANCOUVER

1-800-665-1025 10449 120th St. Surrey, BC

CALGARY

1-855-717-3900 190-11600 Stonehill Dr. NE Calgary, AB

MAJOR PROJECTS GROUP

1-888-818-9473 10449 120th St. Surrey, BC

SASKATOON

1-855-385-3800 3403 Faithfull Ave. Saskatoon, SK

EDMONTON

1-800-252-7545 11330 189 St. NW. Edmonton, AB

WINNIPEG

1-800-665-2491 25 Meridian Dr. Winnipeg, MB